

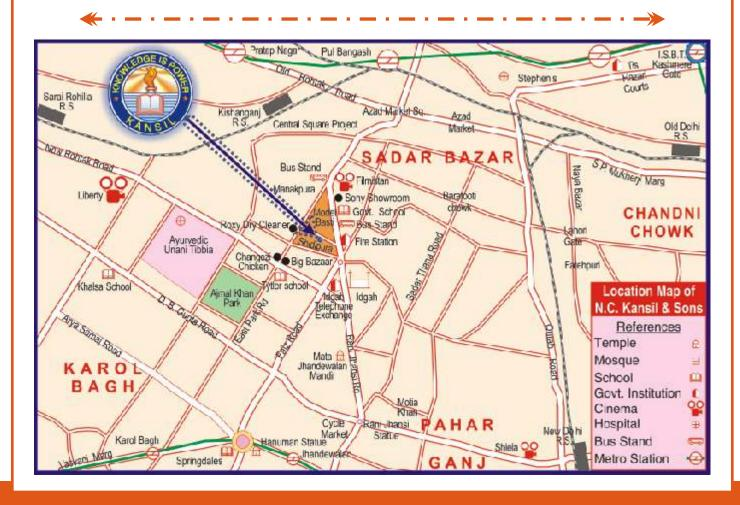
Dear Patron,

We present our new Science Catalogue for 2018-19 with great pleasure and confidence. Our products and variety is far superior and effective than those of others.

This year we have added many models in our \mathbb{Z}_X range of models. Please note we are owners of \mathbb{Z}_X range of models & \mathbb{Z}_X is our Trademark. Many new models have been introduced this year. Kindly scroll though the catalogue and look for \mathbb{N}_X symbol to know about new products.

We have learnt from the feedback that someone has duplicated our Community Health and Environmental Sanitation Models. We suggest you to kindly look for some logo & our company hologram on the products before making purchases.

We welcome your advice and cooperation in further expanding the range of our products. We are sure that all the articles will be very useful for your Institution. Thanking you and assuring you of our best services.



CONTENTS

ITEM	Page
SCIENCE SECTION	1-18
Science & Technology Charts	1-7
Botany Charts	1-2
Zoology Charts	2-3
Chemistry Charts	3-5
Physics Charts	5-6
General Charts	7
Genetics And Evolution Charts, AIDS Charts	8
	0 9
Periodic Table Chart, Lab Display Charts, Lab Safety Charts	-
Food And Nutrition Charts	10
Disaster Management Charts, Environmental Science Charts,	11
Life Sketch of Scientists	11
Biology Models (Models on Botany, Flowers)	12
Zoology Models	13
Special Models on Human Anatomy	14-15
3-D Human Anatomy Models	15
Photos of Great Personalities (Scientists), Lab Safety Photos	16-17
Gems of Psychology, Famous Personalities in Computer Science	18
HEALTH & HYGIENE SECTION	19-23
Health Care Series, Prevent The Diseases	19
Human Physiology Charts Laminated	20
Human Physiology Charts Synthetic	21
First Aid Charts, Some Special Charts	22
Yogasan Charts	23
DISPLAY SYSTEM	24-26
Laminated Black or Green Boards, Black Board Instruments	24
Stand for The Display Boards	24
White Boards, Notice Boards, GOLDSIGN Velvet Display Boards, Map Stand	ls 25
Preskograph Aids & Interchangeable Boards	26
ANATOMICAL MODELS	27-37
Bones & Skeleton Models	27-29
Human Torso Models	30
Digestive System	30-31
Heart & Circulatory System	31
Skin & Ear, Eye	32
Respiratory System	33
1 5 5	33 34
Excretory System	34 35-36
Reproductive System, Brain & Nervous System	
CPR Manikins, Gynae & Obstetric Models	36
Dental Models, Build Your Anatomy Models, Community Health Models	37
SCIENCE KITS	38-41
Telescopes & Binoculars, Rocket Models, Microscopes	38
Science Teaching Kits	39-41
HISTOLOGY BIOMOLECULES	41-42
Histology & Biomolecules Models	41-42
WORKING MODELS	43
Science Woking models	43
VISUAL TEACHING AIDS	44-45
Overhead Projector, Slide Projector, Accessories	44
OHP Transparencies	44
Slides	44-45
VIDEO CDs	46
Indian School Syllabus on Video CDs (Biology, Physics, Chemistry)	46

Some Tips to Study the Catalogue

- Welcome! You are about to enter the wonderfully exciting world of Teaching Aids. In the following pages of this catalogue you will come to know the products manufactured and marketed by us. Before you start browsing through them we give below some tips that will help you to study it better and effectively.
- All the articles are manufactured in very heavy quantity by using very costly designs, dies and patterns. As such the size and description cannot be changed or altered at will. Please prepare your requirements according to the material and size mentioned in the catalogue.
- 2. All the articles are properly coded. Please mention the code and language.
- 3. The illustrations of charts are very selective. Each and every chart cannot be displayed in the catalogue. As such while placing an order please consult the detailed list mentioned therein.
- 4. The panorama of the Teaching Learning Material has been very well arranged subjectwise and where ever necessary we have given cross references.
- 5. It may be stated that the division of the catalogue i.e. Science, Social Studies, Maths is just for the sake of convenience. You may place your requirements with us all in one lot.

PLEASE NOTE

- 1. Customers' full satisfaction is our business policy. We are fully confident of the high standard and quality of our products.
- To avoid delay in the execution of your order, please be careful as to mention:

 a. The code, size & language of the map, chart, model or globe required by you.
 b. Your complete address with pincode and telephone number.
- 3. The prices mentioned are nett Ex-godown. GST, Packing, Forwarding & Transportation charges extra. Please note that these prices are not M.R.P.
- 4. GST : At present maps, charts and globes are exempted from GST. For other items, GST as applicable on the date of supply will be charged extra.
- 5. Please mention very clearly your exact requirements mentioning either the cost or our catalogue page No. and item code No. This will help us in processing your indents at a faster speed.
- 6. Images shown in the catalogue are for reference only. It may differ in colour or shade from actual product.
- 7. Please look for our Hologram to buy genuine products.
- 8. All disputes subject to Delhi Courts Jurisdiction only.

SCIENCE AND TECHNOLOGY CHARTS

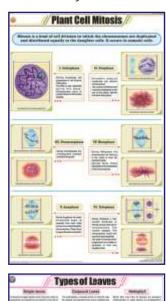
Size 58 × 90 cm (In English only)

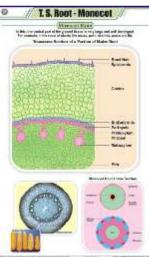
The charts aim at familiarising students with the subject in a very realistic way and in social context. These delineate the process of life and of the technology that conditions our world today. The students will come to know the intricacies of the phenomenon and how it can be best used for the benefit of mankind. Using the latest printing technology the charts are printed on art paper in full colours and are duly laminated on both sides with thick plastic film and are fitted with plastic rollers.

BOTANY

- STB01 Plant Kingdom : Classification of plants, Cryptogamae, Phanerogame.
- STB02 Typical Plant : Non-flowering plants, Flowering plants.
- STB03 Typical Plant Cell : Structure.
- STB04 Plant Cell Organelles : Nucleus, Cell Wall, Cell membrane, Endoplasmic reticulum, Mitochondria, Golgi bodies, Plastids, Chloroplast.
- STB05 Plant Tissues : Meristematic, Permanent.
- STB06 Plant Cell Mitosis : Cell division in plant somatic cells.
- STB07 Plant Cell Meiosis : Reductional cell division in plants.
- STB08 T.S. Stem Monocot : Maize stem.
- STB09 T.S. Dicot Stem (Sunflower) : T.S. stem of Helianthus annuus.
- STB10 T.S. Root Monocot : Maize root.
- STB11 T.S. of Dicot Root : Gram root.
- STB12 T.S. Leaf Monocot : Maize, Boutelova (C_4 grass), Poa annua (C_3 grass).
- STB13 T.S. Leaf Dicot : Mango, Waterlily, Nerium oleander.
- STB14 Types of Leaves : Simple, Compound, Heterophyll, Phyllotaxy, Venation.
- STB15 Root Systems : Tap, Fibrous, Adventitious.
- STB16 Structure of Flower : Parts, Symmetry & floral diagram Actinomorphic, Zygomorphic, Assymetrical, Position of floral organs.
- STB17 Calyx and Corolla : Calyx modifications, Shapes of corolla.
- STB18 Inflorescences : Racemose, Cymose.
- STB19 Fruits : Parts, Classification simple, Aggregate, Composite.
- STB20 The Seed : Structure & Germination : Dicot-exalbuminous & albuminous, Monocot exalbuminous & albuminous, Condition necessary for germination, Epigeal, Hypogeal.
- STB21 Germination of Seed Bean & Pea : Hypogeal germination, Epigeal germination.
- STB22 Dispersal of Fruits & Seeds : Dispersal by air, animals, water, explosion.
- STB23 Photosynthesis : Calvin benson cycle light reaction, Dark reaction, Requirements.
- STB24 Plant Diseases : Black rot, Late blight, Bacterial wilt, Smut, Brown spot, TMV, Brown rust, Yellow mosaic, Red rot, Bacterial blight, Powdery mildew, Leaf curl.
- STB25 Reproduction in Plants : Vegetative reproduction, Spore formation, Sexual reproduction of flowering plants.
- STB26 Pollination : Autogamy, Geitonogamy, Xenogamy, Anemophily, Hydrophily, Biotic (zoophily).
- STB27 Double Fertilization : Megasporogenesis, Microsporogenesis.
- STB28 Artificial Vegetative Propagation : Tissue culture, Cutting, Layering, Grafting.
- STB29 Stem Modifications : Underground modification, Subaerial modification, Aerial modification.
- STB30 Root Modifications : Modifications of tap root, Adventitous root and roots for support.
- STB31 Hydrophytes : External features & anatomical characters.
- STB32 Mesophytes : General description, external features & anatomical characters.

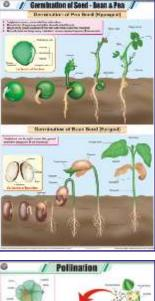
Each Rs. 160.00











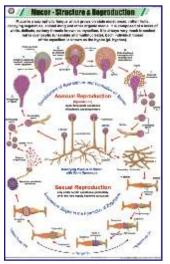


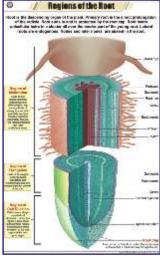
Illustrations are selective. For orders refer the list above.

- Xerophytes : External features & anatomical characters. STB33
- STB34 Insectivorous Plants : Sundew (drosera), Venus fly-trap (dionaea), Pitcher plant (nepenthes), Bladderwort (urticularia).
- STB35 Fungi : Classification, Symbiotic relationships, Economic
- importance, Harmful effects, Animal & plant fungal diseases.
- STB36 Algae : Classification, Uses, Harms.
- STB37 Viruses : Classification, Plant and animal viral diseases.
- STB38 Bacteria: Classification, Shape, Respiration, Chemical nature of cell wall, Growth & reproduction, Useful activities, Diseases. STB39 Life Cycle of Fern : Life cycle of pteridophyte (fern).
- STB40
- Life Cycle of Moss : Life cycle of bryophyte (moss).
- STB41 Spirogyra : Structure, Reproduction.
- Life Cycle of Mushroom : Life cycle of fungi (mushroom). STB42
- Leaf Modification : Tendrils, Spines, Thorns, Bracts, Flashy STB43 Leaves, Adhesive disc, Reproductive leaf, Phyllode, Insectivory.
- STB44 Parasitic Plants : Holoparasites - rafflesia, Ivy broomrape, cuscuta, Hemiparasites - Indian paintbrush, mistletoe, owl's clover
- STB45 Mucor: Structure & reproduction of common mold.
- STB46 Regions of Root : Region of maturation, Elongation and cell division.
- Vascular Bundle : Xylem & Phloem tissues. STB47
- Secondary Growth: In plants [NEW] STB48

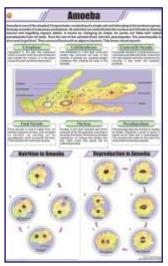
Each Rs. 160.00 ZOOLOGY

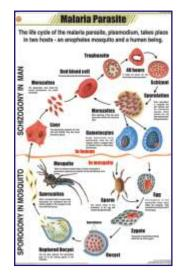
- STZ01 Animal Kingdom : Classification in several phylum, Classification of sub-phylum vertebrata into different classes.
- STZ02 Animal Cell : Structure.
- STZ03 Animal Cell Organelles : Nucleus, Nuclear membrane, Cell membrane, Golgi bodies, Centriole, Ribosomes, Endoplasmic reticulum, Cilium, Flagellum, Mitochondria, Lysosome, Peroxisome.
- STZ04 Animal Tissues : Epithelial, Connective, Muscular, Nervous.
- STZ05 Animal Cell Mitosis : Cell division in animal somatic cells.
- STZ06 Animal Cell Meiosis: Reductional cell division.
- STZ07 Gametogenesis in Animals : Oogenesis, Spermatogenesis.
- **STZ08** Fertilization in Animals : Structure of sperm & ovum, Fertilization process.
- **STZ09** Protozoa : Classification into 4 classes- Rhizopoda (amoeba), Mastigophora (euglena, giardia), Ciliophora (paramoecium), Sporozoa (plasmodium vivax).
- STZ10 Amoeba : Structure, Nutrition and reproduction.
- Malaria Parasite : Life cycle of malaria parasite plasmodium STZ11 vivax.
- STZ12 Paramoecium : Structure, Nutrition, Locomotion and reproduction.
- STZ13 Hydra: Structure, LS of body wall, Nematocyst, Reproduction & developmental stages.
- STZ14 Liver Fluke : Structure and life cycle.
- STZ15 Tapeworm : Morphology, Anatomy and general characteristics.
- STZ16 Roundworm (Ascaris) : Structure, Systems.
- STZ17 Hookworm : Structure, Life cycle.
- STZ18 Life History of Mosquito : Stages of life cycle of mosquito.
- Life Cycle of Butterfly STZ19
- STZ20 Life History of Housefly
- Life History of frog STZ21
- Human Blood : Functions, Components, RBC structure, Blood STZ22 group, Blood clotting.
- STZ23 Body's Defense : Types of Leucocytes, Vaccination, Structure of antibody, Acquired Immunity.
- STZ24 Harmful Insects
- **Beneficial Insects** STZ25
- Food Habits of Birds STZ26













SCIENCE SECTION

ZOOLOGY

- STZ27 Fish Anatomy : Bony fish-general anatomy & skeletal system, Cartilaginous fish-general anatomy, Gill structure.
- STZ28 Birth of a Bird's Chick
- STZ29 Earthworm I : Ext. Morphology & Reproduction.
- STZ30 Earthworm II: Blood Circulation, Respiratory & Nervous system.
- STZ31 Earthworm III : Digestion, Skin & Excretion.
- STZ32 Cockroach I : Morphology & Reproduction.
- STZ33 Cockroach II: Blood Circulation, Respiratory & Nervous system.
- STZ34 Cockroach III : Digestion, Excretory, Skin & Muscles.
- STZ35 Vertebrate Classes
- STZ36 Sense Organs : Eye, Ear, Tongue, Skin, Nose.
- STZ37 General Dissection of Rabbit : Dissection of a mammal
- STZ38 Neuron : Structure, Synapse, Bipolar N., Unipolar N., Multipolar N.
- STZ39 Early Development of the Frog
- STZ40 Frog's Morphology & Internal Structure
- STZ41 Frog's Urogenital System : Male & Female urogenital system.
- STZ42 Frog's Circulatory System : Frog's heart (Bullfrog).
- STZ43 Frog's Nervous System : Brain of frog.
- STZ44 Frog's Muscular System
- STZ45 Life Cycle of Cockroach
- STZ46 Skeleton of a Bird : Skeleton of pigeon, Anatomy of flying.
- STZ47 Skeleton of Rabbit : Axial & appendicular skeleton of rabbit.

Each Rs. 160.00

CHEMISTRY

- STC01 Atom And Atomic Structure : JJ Thompson discharge tube experiment, Rutherford's gold leaf experiment, Chadwick, Goldstein, Rutherford & Bohr's contribution.
- STC02 Chemical Reactivity of an Element : Reactivity series of metals.
- STC03 Chemical Reaction & its Characteristics
- STC04 Classification of Chemical Reactions : Combination reaction, Decomposition reaction, Displacement reaction, Drouble displacement reaction, Redox reaction, Exothermic endothermic reaction, Photochemical reaction.
- STC05 Valencies of Elements
- STC06 Chemical Bonding : Covalent bonding, Ionic bonding, Metallic bonding, Hydrogen bonding.
- STC07 Combustion : Types of combustion rapid, slow, explosion, complete, incomplete, ignition temperature.
- STC08 Separation of Substances : Distillation, Fractional distillation, Loading, Filteration, Churning, Evaporation & crystallisation, Magnetic separation, Sedimentation & decantation, Centrifugation, Sieving, Winnowing, Sublimation, Separating funnel.
- STC09 Atmosphere and Composition of Air : Layers of atmosphere, Composition of air.
- STC10 Occurrence and Forms of Carbon
- STC11 Carbon dioxide and Carbon Monoxide
- STC12 Carbonates and Bicarbonates : Sodium carbonate, Calcium carbonate, Sodium bicarbonate.
- STC13 Sulphur : Extraction, Structure, Types, Effects of heat, Vulcanisation.








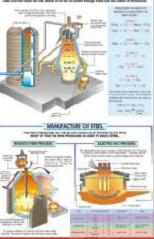


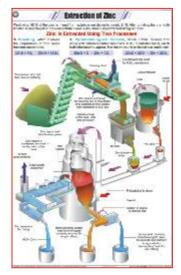


CHEMISTRY

- STC14 Mole Concept : Avagadro number, Avogadro's hypothesis.
- STC15 Composition of Water by Weight : Berzelius, Dulong & Dumas method, Morley's method, Proust's law.
- STC16 Different Kinds of Cells : Galvanic cell, Dry cell, Car battery, Rechargeable cell, Sodium sulphur battery, Solar cell, Fuel cell, Mercury zinc button cell.
- STC17 Electroplating & Corrosion
- STC18 Cement and Concrete
- STC19 Manufacture of Glass
- STC20 Alkanes : General formula, Nomenclature, Applications, Methane molecule.
- STC21 Alkenes : General formula, Functional group, Structure and IUPAC names, Preparation, Applications.
- STC22 Alkynes : General formula, Functional group, Nomenclature, Structure & IUPAC names, Preparation, Applications.
- STC23 Alcohols : General formula, Functional group, Nomenclature, IUPAC names & structure, Preparation, Uses of ethanol.
- STC24 Esters : General formula, Nomenclature, Common esters, Preparation, Application.
- STC25 Organic Acids : Functional group, Common organic acids, Applications.
- STC26 Soaps and Detergents : Structure, Cleansing action, Problem with hard water.
- STC27 Plastics : Thermoplastics PVC & polythene, Thermosetting bakelite & melamine.
- STC28 Synthetic Fibres : Rayon, Polyester, Nylon, Acrylic.
- STC29 Blast Furnace : Blast furnace, Manufacture of steel-basic oxygen process & electric arc process.
- STC30 Aluminium Metallurgy : Bayer's process, Hall-Heroult process, Uses.
- STC31 Copper Metallurgy : Important ores, Extraction process, Electrolysis, Uses.
- STC32 Extraction of Zinc : Roasting, Pyrometallurgical Process.
- STC33 Prep. of Sodium Hydroxide & Sodium Carbonate : Castner kellner cell, Solvay process.
- STC34 Prep. of Nitrogen and Nitric acid : Laboratory prep. of nitrogen & nitric acid, Cryogenic distillation, Ostwald's process.
- STC35 Prep. of Chlorine and Hydrochloric acid
- STC36 Prep. of Sulphur Dioxide & Sulphuric acid : Contact process.
- STC37 Prep. of Ammonia and Haber Process
- STC38 Prep. of Oxygen and Liquefaction of Air
- STC39 Prep. of H₂ & CO₂ : Lab preparation of hydrogen and carbon dioxide, Steam re-forming of natural gas.
- STC40 Manufacture of Bleaching Powder : Hasenclever plant, Bachmann's plant.
- STC41 Manufacture of Phosphorus : Manufacture of while phosphorus and red phosphorus.
- STC42 Crystal Lattices
- STC43 Close Packed Structures













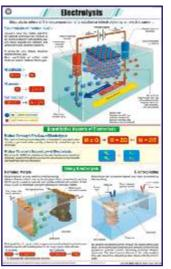
SCIENCE SECTION

CHEMISTRY

- STC44 Sodium Chloride Crystal
- STC45 Acids, Bases and Salts
- STC46 Electrolysis : Electrolysis of molten NaCl, Faraday's laws of electrolysis, Refining, Electroplating.
- STC47 Atoms and Molecules : Atomic No, Mass No, Istopes, Isobars, Isotones, Molecules, Chemical formula.
- STC48 Solids, Liquids & Gases : Forms of matter, Change of state.
- STC49
 Shapes of Atomic Orbitals : Quantum numbers, Shapes of s, p, d & f orbitals. [NEW]
 Each Rs. 160.00

PHYSICS

- STP01 Motion : Linear motion rectilinear, curvilinear; Rotational motion, Oscillatory motion, Periodic motion.
- STP02 Changes Around Us
- STP03 Metric Weights and Measures : SI units and their multiples and submultiples.
- STP04 Measurements : Standard systems of measurements.
- STP05 Sound : What is sound?, Decibel scale of different sounds, Characteristics of sound, Sonic boom, Ultrasound & echo.
- STP06 Wave Motion : Transverse wave, Longitudinal wave.
- STP07 Simple Machine : Lever , Pulley, Wedge, Inclined plane, Screw, Wheel & Axle.
- STP08 The Lever : Lever of first class, second class, third class.
- STP09 Principle of Archimedes
- STP10 Pascal's Law
- STP11 Reflection of Light : Laws of reflection, Image formation by plane & spherical mirrors.
- STP12 Refraction Through a Glass Slab : Lateral displacement, Refractive index, Refraction through different mediums, Total internal reflection.
- STP13 Refraction Through Prisms : Dispersion, Refraction through equilateral prism, Re-combination of spectrum colours, Rainbow.
- STP14 Refraction of Light Through lenses : Image formation by concave and convex lenses.
- STP15 Optical Instruments : Slide projector, Binoculars, Telescope, Compound microscope, Magnifying glass camera, Periscope.
- STP16 Microscope : Compound microscope, Electron microscope, Ray diagram.
- STP17 Telescope : Refracting telescope, Ray diagram of refracting & reflecting (cassegrain) telescope.
- STP18 Eye and its Defects : TS of eyeball, Presbyopia, Cataract, Myopia, Hypermetropia, Astigmatism.
- STP19 Electric Current-Sources-Effects
- STP20 Static Electricity : Electroscope, Vande-Graff generator, Electrostatic induction, Lightning spark, Photocopier.
- STP21Current Electricity : Electric current, Conventional current,
Wiring of a plug, Transmission of electricity, Electric circuit inside
a torch and a house.Each Rs. 160.00












Illustrations are selective. For orders refer the list above.

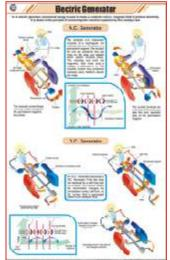
PHYSICS

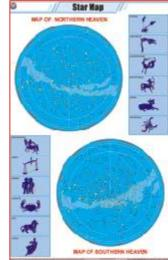
- STP22 Ohm's Law & Electrical Resistance : Ohm's law, Factors affecting resistance, Resistance of series and parallel combination.
- STP23 Electric Circuit's Components Symbols
- STP24 Magnetism : Earth's magnetic field, Magnetic compass, Types of magnets, Theory of magnetism, Vah allen radiation belt.
- STP25 Properties of a Magnet, Making a Magnet
- STP26 Electromagnetism : Oersted's experiment, Magnetic field of a current carrying conducor markwell's right hand grip rule, Fleming's left hand rule, Applications.
- STP27 Electromagnetic Induction : Induction using bar magnet, Self-induction, Mutual induction, Fleming's right hand rule, Applications.
- STP28 Electric Motor : simple DC & AC motor, commercial electric motor, applications.
- STP29 Electric Bell
- STP30 Electric Generator : AC & DC generator.
- STP31 Dynamo : Dynamo principle, Bicycle bottle dynamo, Faraday's disc dynamo : Pixii's commutated DC dynamo.
- STP32 Force : Effects of force, Combining force.
- STP33 Friction : Static, kinetic & rolling friction. Advantages & disadvantages of friction, Methods of increasing or decreasing friction.
- STP34 Gravitation : Universal law of gravitation, Gravitational constant G, Acceleration due to gravity, Weight, Weightlessness.
- STP35 Moment and Couple : Moment (Torque), Couple.
- STP36 Work and Power
- STP37 Nuclear Fusion : Proton-Proton chain, CNO cycle, Controlled fusion, Hydrogen bomb.
- STP38 Nuclear Fission : Chain reaction, Spontaneous fission, Controlled fission, Neutron induced fission, Breeding plutonium-239, Enrichment of nuclear fuel.
- STP39 Nuclear Reactor : Pressurized water reactor, Fast nuclear reactor.
- STP40 Radioactivity : Types of radioactive radiatious, Penetrating power, Carbon dating, Dacay of uranium-238.
- STP41 Radio Telescope : Radio telescope, Astronomical interferometers.
- STP42 X-Ray
- STP43 Television
- STP44 Multistage Rocket
- STP45 Wind Mill
- STP46 Petrol Engine : Four stroke petrol engine.
- STP47 Steam Engine
- STP48 Diode : Types & symbols.
- STP49 Universe I (Life Cycle of a Star)
- STP50 Universe II (Comets & Meteors) : Structure of comet, Meteorite strike, Types of meteorites.
- STP51 Star Map
- STP52 Newton's Laws of Motion : Newton's first, Second & third law of motion.
- STP53
 Simple Electric Circuit : Open & close circuit, Parallel circuit, Series circuit.


 Each Rs. 160.00











SCIENCE SECTION

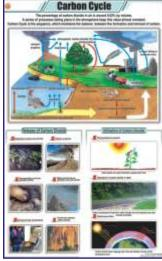
GENERAL

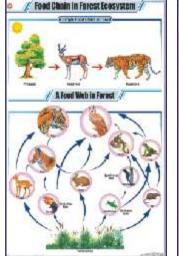
- STG01 The Cell Theory : Prokaryotic, Eukaryotic, Unicellular, Multicellular, Cell theory.
- STG02 DNA : Z DNA, B DNA, Double helix structure, Nucleotide.
- STG03 RNA : rRNA, mRNA, tRNA, Flow of genetic information, Virus structure.
- STG04 Levels of Organization
- STG05 Origin of Life : Miller and Urey experiment, Steps in origin of life, Coacervates.
- STG06 Cellular Respiration (Kreb's Cycle) : Glycolysis, Krebs TCA cycle, electron transport chain.
- STG07 Animal Husbandry : Breeding, Feeding, Weeding, Heeding.
- STG08 Economic Plants
- STG09 Basic Agricultural Practices
- STG10 Medicinal Plants I
- STG11 Medicinal Plants II
- STG12 Energy Needs : Hydro, Chemical, Solar, Wind, Bio, Magnetic, Nuclear, Sound & Light energy.
- STG13 Fossil Fuels : Types-solid, liquid, gaseous, calorific value, characteristics coal & petroleum, Fractional distillation.
- STG14 Petroleum & Natural Gas : Formation of petroleum, Oil drilling, Fractional distillation.
- STG15 Renewable Sources of Energy
- STG16 Nuclear Energy : Nuclear energy power plant, Fission, Fusion, Atomic bomb, Hydrogen bomb, Uses, Effects.
- STG17 Bio-Gas : Fixed dome type, Floating gas holder type.
- STG18 Nitrogen Cycle
- STG19 Oxygen Cycle
- STG20 Carbon Cycle
- STG21 Fire & Fire Extinguishers : Classification of fire, Uses of fire extinguisher, Types of fire extinguishers. Water-CO₂ type, Mechanical foam (AFFF) type, Dry chemical powder (DCP) type, Carbon dioxide type.
- STG22 Soil- A natural Resource : Uses, Soil erosion, Soil conservation, Soil pollution.
- STG23 How Soil is formed and Soil Profile : Agents of weathering, Layers of soil.
- STG24 Types of Soils in India
- STG25 Food Chain in Forest Ecosystem : Simple food chain, Food web.
- STG26 Solar Cooker : Solar cooker, Box type, Parabolic type, Panel type.
- STG27 Water Harvesting
- STG28 Purification of Water : Boiling, Distillation, Filtration, Chlorination, Reverse osmosis, Domestic RO system.
- STG29 Poultry : Indegenious breeds, Exotic breeds, Equipments, Behaviour under brooders.
- STG30 Sericulture (L.H. Silkworm) : Stages of silk production, Life cycle of bombyx mori.
- STG31 Apiculture (L.H. Honeybee) : Queen honey bee, Artificial bee hive, Honey extractor & extraction.
- STG32 Food Pyramid : Food pyramid, Components, Balanced diet.
- STG33 Microorganisms
- STG34 Mutation : Insertion, Duplication, Deletion, Inversion, Translocation, Frame shift, Point mutation.
- STG35 Enzymes : Structure, Mechanism, Classification, Enzyme activity.
- STG36 DNA Replication : Initiation, Elongation, Termination.
- STG37 Osmosis
- STG38 Evidence of the Evolution of Life WEW
- STG39 Food Chain in Pond Ecosystem (NEW)
- STG40 Food Chain in Desert Ecosystem (NEW)

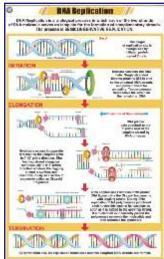
Davaen Cucle











GENETICS AND EVOLUTION CHARTS

Printed on Polyart Synthetic Paper. Size 70 x 100 cm. Price Rs. 200.00 Each

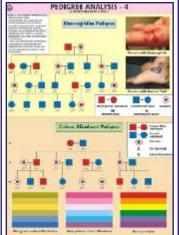
- GE01S Pedigree Analysis-1 : showing standard symbols used in Pedigree Analysis and Sample Pedigree.
- GE02S Pedigree Analysis-2 : showing Autosomal Dominant Trait Pedigree such as Myotonic Dystrophy and Tongue Curler Pedigree.
- GE03S Pedigree Analysis-3 : showing Autosomal Recessive Trait Pedigree such as Inheritance of Attached Ear Lobe and Inheritance of Sickle Cell Anaemia.
- GE04S Pedigree Analysis-4 : showing X-linked Recessive Trait Pedigree such as Haemophilia and Colour Blindness Pedigree.
- GE05S Pedigree Analysis-5 : showing X-linked Dominant Trait Pedigree such as Hypophosphatemia and Droopy Eyelids Pedigree.
- GE06S Pedigree Analysis-6 : showing Y-linked Trait Hairy Ear and Mitochondrial Inheritance Pedigree.
- GE07S Homologous Organs Animals: showing Forelimbs of Bat, Turtle, Horse, Human, Bird and Dolphin demonstrating Homology.
- GE08S Analogous Organs Animals: showing Wings of Bird, Butterfly, Pterosaur and Bat demonstrating Analogy.
- GE09S Homologous Organs Plants: showing thorn of Bougainvillea, tendrils of Cucurbita, fleshy cylindrical stem of Euphorbia, fleshy flattened stem of Opuntia, leafy shoots of Chrysanthemum and pineapple representing Plant Homology.
- GE10S Analogous Organs Plants: showing thorn of Pyracantha, spine of Berberis vulgaris, prickles of Prosopis grandulosa and stipular spines of Black Locust representing Plant Analogy.
- GE11S Hybridisation-1 (Monohybrid Cross) : Cross between Purple coloured and White coloured flower Pea Plant demonstrating inheritance of one dominant character and expression of recessive parental trait without blending in F2 generation.
- GE12S Hybridisation-2 (Dihybrid Cross) : Cross between Pea Plants differing in two traits (pod colour & plant height) showing segregation of one pair of character is independent of the other pair of characters.
- GE13S Hybridisation-3 (Incomplete Dominance) : Cross between true breeding Red and White Snapdragon flower plants showing one character is not completely dominant over other.

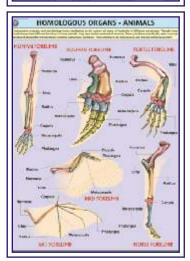
CHARTS ON AIDS

Printed on Polyart Synthetic Paper. Size 70 x 100 cm. Price Rs. 200.00 Each


- ASO1S HIV : showing structure and mechanism of infection of Human Immunodeficiency Virus
- ASO2S Transmission of HIV : explaining different ways which can spread the HIV infection and cause AIDS.
- ASO3S Prevention : showing various measures which, when adopted, prevent transmission of HIV infection.
- ASO4S How AIDS is not transmitted : showing various routine tasks which are not involved in transmission of HIV.
- AS05S Progress of Infection : showing how HIV infection typically progresses through various stages.
- AS06S Opportunistic Diseases : depicting complications which an AIDS patient develops that otherwise wouldn't normally occur in a person with a healthy immune system.
- AS07S Sexually Transmitted Diseases : showing various sexually transmitted diseases which increase the chances of acquiring HIV infection by an individual when exposed to the virus.
- HP26S Human Immune System : showing different organs involved in a healthy immune mechanism. As AIDS progressively weakens the immune system, chart gives an outline of functions of Immune System to better understand what AIDS can do.





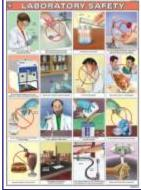


CHEMISTRY LAB DISPLAY CHARTS PERIODIC CHART OF ELEMENTS



A Most detailed chart printed in multi colours showing Solids, Liquids and Gases in separate distinctive colours together with their Atomic Numbers, Density, Atomic Radius, Melting Point, Electronic Structure, Electro negativity. First Ionization Energy. Oxidation State and Crystal structure.

PT01 Size 140 × 100 cm Laminated
PT02 Size 100 × 70 cm Laminated
PT03S Size 100 × 70 cm Synthetic
PT04 Size 50 × 35 cm Paper
PT05 Size 50 × 35 cm Laminated w/o rollers
PT06 Size 100 × 75 cm Paper folded in Book form
PT07S Size 100 x 70 cm Mendeleev's Periodic Chart Synthetic
PT08 Size 90 × 55 cm Laminated



LABORATORY SAFETY Price Rs. 200.00 Showing basic safety measures to be followed while working in a chemistry laboratory. Printed on Polyart Synthetic Paper. Size 70 x 100 cm. Code CL01S



LABORATORY TECHNIQUES Price Rs. 200.00

Showing various procedures and techniques generally used in a chemistry laboratory. Printed on Polyart Synthetic Paper. Size 70 x 100 cm.

Code CL02S

Rs. 120.00

Rs. 320.00

Rs. 130.00

Rs. 200.00

Rs. 10.00

Rs. 30.00

Rs. 40.00

Rs. 200.00

pH COLOUR CHART Price Rs. 200.00 Reference colours indicated by universal indicator with different acidic or basic substances to show their approximate ph values. Printed on Polyart Synthetic Paper. Size 70 x 100 cm. Code CL03S



PT09 Size 96 x 70 cm Periodic Chart Elementary RS. 140.00



LABORATORY FIRST AID Price Rs. 200.00 Showing various first aid techniques and procedures used during an accident in a Laboratory. Printed on Polyart Synthetic Paper. Size 70 x 100 cm. Code CL04S

LAB SAFETY CHARTS

Size 30 × 45 cm, Printed on 300 gsm art paper & lamination on both sides.

- LSC01 Protect yourself, Dress appropriately
- LSC02 Always wash your hands before and after the experiment
- LSC03 Keep the testing area and vessels clean before & after the experiment
- LSC04 Never eat or drink while performing experiments
- LSC05 Avoid using glassware that is cracked or chipped
- LSC06 Keep your face away from reaction vessels
- LSC07 Never suck liquid chemicals by mouth, Use a pipette bulb
- LSC08 Beware! Hot & cold look a like
- LSC09 Never touch or taste chemicals
- LSC10 Always experiment under supervision, Inform supervisor in case of accident
- LSC11 Act responsibly, Don't fool around in the laboratory
- LSC12 Always keep the fire extinguisher & first aid box within reach

Price Rs. 720.00 per set of 12

ENEW



CHARTS ON FOOD AND NUTRITION

Size 70 x 100 cm. English & Hindi combined. Laminated Each Rs. 150.00

- FN01 OUR FOOD : Chart shows various components and functions of food. It also illustrates food pyramid mentioning balance diet and daily requirement of nutrients by different age groups.
- FN02 PROTEINS : Chart shows both animal and plant sources of protein. It also explains various functions performed by proteins in our body and some special conditions of high protein needs.
- FN03 FATS : Chart shows a brief classification of fats with a mention of essential fatty acids. It also shows some of the important functions and sources of fats.
- FN04 CARBOHYDRATES : Chart shows classification of carbohydrates as simple and complex with their various functions in the body. It also shows various foods rich in carbohydrates.
- FN05 VITAMINS : Good explainative chart depicting both fat soluble and water soluble vitamins with their various sources and reasons of requirement in the body.
- FN06 MINERALS : Important minerals like Sodium, Iron, Calcium, Iodine etc. required in our body to live a healthy life are shown in the chart. Chart also shows various functions they perform and their sources.
- FN07 WATER & ROUGHAGE : Chart shows the importance of water and roughage and some major functions performed by them in the body. Chart also gives a good knowledge about their sources.
- FN08 DEFICIENCY DISEASES : Chart shows the havoc conditions arised due to deficiency of various nutrients in the body and their symptoms. The understanding of chart will indicate the importance of good balanced diet.
- FN09 OVERNUTRITION DISORDERS : Chart shows that not only deficiency but also the over consumption of food is not good for health. Various overnutritional disorders with their causes and symptoms are depicted in the chart.
- FN10 Food's Nutritive Value : Chart shows the nutrient's composition of various common foodstuffs in a tabular form.









These charts will help the readers to remain healthy.

DISASTER MANAGEMENT CHARTS Size 70 x 100 cm. English & Hindi combined. Laminated Each Rs. 150.00 ENEW 3

DMS01 What is a Disaster DMS04 Earthquake DMS05 Tsunami DMS06 Flood DMS07 Cyclone **DMS08** Forest Fire

Coming Soon...

DMS02 Disaster Management Cycle-1 DMS03 Disaster Management Cycle-2 DMS09 Landslide

DMS10 Nuclear Disaster **DMS11** Chemical Disaster DMS12 Biological Disaster














NMENTA F N V I 2 Size 50 x 75 cm. English. Laminated Each Rs. 84.00

ES01 Garbage Management

Coming Soon...

Greenhouse effect Global warming Sewage treatment





Size 45 × 57 cm Approx. Laminated and fitted with plastic rollers.

LSS01	Albert Einstein	LSS08	H.J. Bhabha		
LSS02	A.P.J. Kalam	LSS09	J.C. Bose		
LSS03	Archimedes	LSS10	Louis Pasteur		
LSS04	Birbal Sahni	LSS11	Madam Curie		
LSS05	C.V. Raman	LSS12	Meghnad Saha		
LSS06	Darwin	LSS13	Mendeleev		
LSS07	Galileo Galilie	LSS14	Newton		
(Augilable in English actuall as in Llindi)					





Each Rs. 64.00 (Available in English as well as in Hindi) (Above product code is for English. Please add H to the code for Hindi)

A vivid display will go deep down in memory.



N. C. KANSIL & SONS, NEW DELHI

<u>BIOLOGY MODELS</u> **BOTANY MODELS**

Made of Fiber Glass on MDF Board. Each Model size 60 x 45 cm

- BMB01 Plant Cell BMB02 Germination of Seed BMB03 Fertilization & Angiosperms BMB04 Plant Cell Meiosis BMB05 Plant Cell Mitosis BMB06 L.S. Flower BMB07 L.S. Ovary
- BMB08 T.S. Monocot Root BMB09 T.S. Dicot Root BMB10 T.S. Monocot Stem BMB11 T.S. Dicot Stem BMB12 T.S. Monocot Leaf BMB13 T.S. Dicot Leaf BMB14 Root Tip
- Price Rs. 1200.00 each BMB15 Life Cycle : Moss BMB16 Life Cycle : Fern Life Cycle : Fungus BMB17 BMB18 Spirogyra Pitcher Plant BMB19 BMB20 Funaria Plant



ZX-2200E Types of Ovules • Price Rs. 2350.00

- 4 pieces model on board.
- · Model shows anatropous, orthotropous, amphitropous and hemi-anatropous ovules.
- Size: 45x60x3
- 9 parts labeled in total.

ZX-2500E Monocot Seed Germination

- Price Rs. 1650.00
- Stages of germination (Hypogeal) in maize is shown.
- Mounted on wooden base.
- Size: 56 x 41 x 9 cm
- 8 parts labeled in total

ZX-2501E **Dicot Seed Germination** • Price Rs. 1650.00

- Stages of germination (Hypogeal) in pea is shown.
- Mounted on wooden base.
- Size: 56 x 41 x 9 cm.
- 8 parts labeled in total









L.H. of Angiosperm • Price Rs. 2350.00 • Model is a set of 19 piece.

- Model is mounted on board to show the life cycle of an angiosperm.
- Size : 60x45x3 cm.
- 13 parts labeled in total.











MODELS OF FLOWERS

Made of Fiber Glass on stand. Price Rs. 850.00 each BMF01 **Typical Flower** BMF02 Liliaceae Flower BMF03 **Rosaceae** Flower

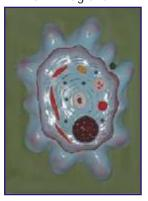


SCIENCE SECTION

ZOOLOGY MODELS

Made of Fiber Glass on MDF Board. Each Model Size 60 x 45 cm Price Rs. 1200.00 each

- BMZ01 Animal Cell BMZ02 Animal Cell Meiosis BMZ03 Animal Cell Mitosis BMZ04 Amoeba BMZ05 Paramecium BMZ06 Hydra BMZ07 Euglena
- BMZ08 Malarial Parasite BMZ09 Bacteria BMZ10 Virus BMZ11 BMZ12
 - **Frog Dissection**
- **Rat Dissection**
- BM713 **Fish Dissection**
- BMZ14 Rabbit Dissection
- BMZ15 **Development of Frog** BMZ16 Life History of Silk Worm BMZ17 Life History of Mosquito Life History of Honey Bee BMZ18 Life History of Butterfly BMZ19 Life Cycle of Tapeworm BMZ20







ZX-3200E Tape Worm • Price Rs. 5100.00


- Set of 8 pieces model shows scolices of beef tapeworm (Taenia Saginla), pork tapeworm (Taenia Solium), mature egg, larval stage tapeworm and longitudinal sections of gravid, immature and mature proglottid.
- Size: 55x40x6 cm.
- 27 parts labeled in total.

ZX-3208E Bony Fish General Anatomy • Price Rs. 5200.00

- Replica model on stand of a bony fish (perch)
- Model is longitudinally dissected in 5 parts.
- Details of external features are shown on one side & internal anatomy is shown on other side.
- Removable parts are magnetically secured in position. 42 parts labeled in total.
- Life size.







ZX-3201 HYDRA • Price Rs. 2200.00

- 4 piece model mounted on board.
- · Significant anatomical features shown include ectoderm, mesoglea, coelenteron, male testis and female egg cells, buds, hypostome, nematoblast cells, cnidoblast etc.
- 28 parts are labeled in total.



SPECIAL MODELS ON HUMA

HA101A HUMAN BODY TORSO - Torso with head with detachable internal structure of Head and neck, Organs of Thorax and abdomen cavities of the viscera can be emptied, for study of blood vessels. Dissectable in 12 parts made of Fibre Glass painted in natural colours. Made of Fiber Glass. Magnetic. Life Size Rs. 7000.00

- HA101 HUMAN BODY Torso with head with detachable internal structure of Head and neck, Organs of Thorax and abdomen cavities of the viscera can be emptied, for study of blood vessels. Dissectable in 12 parts made of Fibre Glass painted in natural colours. Made of Fiber Glass. Life Size Non magnetic. Rs. 4750.00 Rs. 1300.00
- HA102 Human Body Torso Small size
- HA103 HUMAN SKELETON Life size made of fibre glass. All the bones shoulder & hip joints clearly depictable Rs. 2640.00
- HA103S Stand for above
- HA104 HUMAN SKELETON Plastic size 70 cm with stand.
- HA105 HUMAN SKELETON Plastic size 40 cm with stand.
- HA106 Dummy with Doll made of Fibre Glass
- HA106A Dummy Baby for Dummy with Doll
- HA107 Female Pelvis with child
- HA108 Female Pelvis with reproductive organs





- Delivery Process Models set of 8 HA109
- Development of Fetus/Embryo set of 9 HA110

Set Rs. 6800.00 Set Rs. 3200.00

Each Rs. 1400.00

Each Rs. 150.00

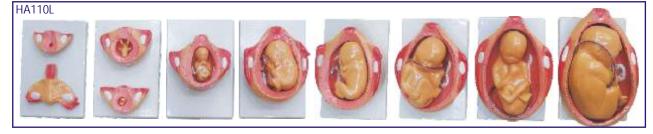
Fach Rs. 3500.00

Each Rs. 1000.00

Each Rs. 1250.00

Each Rs. 1300.00

Rs. 600.00



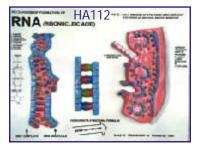
set Rs. 7500.00

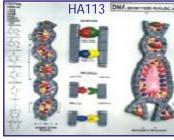
Each Rs. 30000.00

HA110L Development of Fetus/Embryo set of 9 Large size HA111F Full Size Human Female Body Fibre Glass

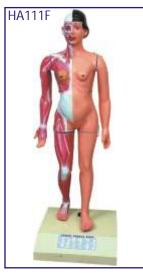
Showing organs & muscles

- HA111M Full Size Human Male Body Fibre Glass Showing organs & muscles
- HA112 RNA 60 x 45 cm
- HA113 DNA 60 x 45 cm
- HA116 Human Placenta Model made of Fiber Glass









The models are manufactured under expert supervision.

HA127

HA126

SPECIAL MODELS ON HUMAN ANATOMY

- Dissectable Models (Fibre Glass)
- HA126 Eye Ball
- HA127 Human Heart
- HA128 Human Ear
- HA129 Human Brain
- HA130 Human Kidney
 - Fibre Glass Models (Wooden Base) size 81 × 31 cm
- HA151 Human Digestive System
- HA152 Human Blood Circulatory
- HA153 Human Nervous System
- HA154 Human Reproductive Male
- HA155 Human Reproductive Female
- HA156 Human Excretory System
- HA157 Human Respiratory System
- HA201 Nursing Manikin Female Made of Fibre Glass Life Size
- HA202 Nursing Manikin Male Made of Fibre Glass Life Size





HA03D



Each Rs. 300.00

Fach Rs. 300.00

Each Rs. 300.00

Each Rs. 300.00

Each Rs. 300.00

Each Rs. 1200.00

Each Rs. 18500.00

Each Rs. 18500.00

HUMAN ANATOMY 3-D MODELS

Deluxe Quality, Made of Fiber Glass, Mounted on Wooden Board Size 30 × 50 cm Price Rs. 500.00 each

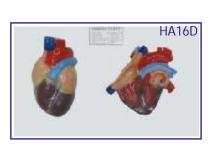


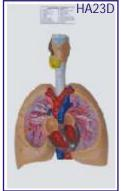
HA01D Teeth HA02D Circulatory System HA03D Digestive System HA04D Respiratory System HA05D Nervous System HA06D Skeleton HA07D Head & Neck HA08D Skin HA09D Mouth HA10D Tongue





HA11D Spinal Cord HA12D Stomach HA13D Liver HA14D Kidney HA15D Brain HA16D Heart HA17D Eye HA18D Ear HA19D Male Pelvis HA20D Female Pelvis





HA21D Reproductive Organs (Female) HA22D Reproductive Organs (Male) HA23D Lungs with Heart & Larynx HA24D Skull HA25D Excretory System HA26D Endocrine System Male HA27D Endocrine System Female HA28D Muscular System Front View HA29D Muscular System Back View HA30D Nose

The models are manufactured under expert supervision.

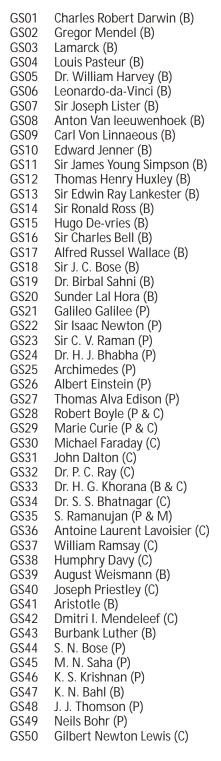
PHOTOS OF GREAT PERSONALITIES

MATT CANVAS LAMINATED ON NUWOOD BOARD


GREAT SCIENTISTS


Size 31 × 43 cm Approx (GS01P - GS140P) Ea Size 45 × 60 cm Approx (GS01PS - GS140PS) Eac


Each Rs. 360.00 Each Rs. 1100.00



GS51 A. P. J. Abdul Kalam (P) GS52 Dr. Vikram Sarabhai (P) GS53 Aryabhata (P,A & M) GS54 Dr. S. S. Joshi (C) GS55 Sir Alexander Flaming (B) GS56 D. Mata Parshad (C) GS57 Benjamin Franklin (P) GS58 Ernest Rutherford (P & C) GS59 Dr. Raj Ramanna (P) GS60 Nicholas Copernicus (A & P) Alessandro Volta (P) GS61 Alfred Nobel (C) GS62 GS63 Anton Henry Bekuerel (P) GS64 Atovan Gerok (P) GS65 Benjemin Thomson (P) GS66 Crick (B) Watson (B) GS67 Edward Victor Aplaton (P) GS68 James Clark Maxwel (P) GS69 GS70 Jessek Luious Gelusale (P & C) Johns Kepeler (A & P) GS71 Kalpana Chawla (A & P) GS72 GS73 Max Planck (P) GS74 Panchanan Maheshwari (B) GS75 Varah Mihir (A, P & M) GS76 Sunita Williams (P) James Watt (P) GS77 GS78 Andre Marie Ampere (P & M) GS79 A. Graham Bell (P) GS80 Edwin Powell Hubble (A & P) GS81 Rakesh Sharma (A) M. S. Swaminathan (B) GS82 Robert Hooke (P, B & A) GS83 GS84 S. R. Ranganathan (M & Lib.) J. B. S. Haldane (B) GS85 Guglielmo Marconi (P) GS86 Wilbur Wright (P) GS87 GS88 Orville Wright (P) GS89 Neil Armstrong (P & A) GS90 Wihelm Roentgen (P) GS91 S. Chandrasekhar (P & A) GS92 Lord Kelvin (P & M) GS93 Charles Babbage (P & M) GS94 Friedrich Wohler (C) GS95 Frederick William Herschel (A) GS96 J. J. Berzelius (C) GS97 James Chadwich (P) GS98 Dr. Vijay P. Bhatkar (P) GS99 C. N. R. Rao (C) GS100 George Boole (M)









Photos size 31 × 43 cm




Photo size 45 × 60 cm

(A) Astronomer, (B) Biologist, (C) Chemist, (M) Mathematician, (P) Physicist

GREAT SCIENTISTS

GS101 Albert Abraham Michelson (P) GS102 Stephen Hawking (P & A) GS103 Amedeo Avogadro (P) GS104 Johannes Gutenberg (P) GS105 Pierre Curie (P,C) GS106 Hans Christian Oersted (P & C) GS107 Henry Moseley (P) GS108 John Alexander Reina Newlands (C) GS128 Jacobus Henricus Van'thoff (P & C) GS109 Camillo Golgi (B) GS110 Zacharias Janssen (P) GS111 Georg Simon Ohm (P) GS112 Johann Wolfgang Dobereiner (C) GS113 Thomas Hunt Morgan (B) GS114 Christian Doppler (P & M) GS115 Girolamo Cardano (P & M) GS116 Robert Hanbury Brown (P) GS117 Yellapragada Subbarow (B & C) GS118 Prof. Yash Pal (P) GS119 Josef Stefan (P & M) GS120 Melvin Calvin (C)

LSP02P

LSP03P

LSP04P

LSP05P

Size 31 × 43 cm Approx (GS01P - GS140P) Size 45 × 60 cm Approx (GS01PS - GS140PS) Each Rs. 1100.00 GS121 Venkatraman Ramakrishnan (C) GS122 William Roxburgh (B) GS123 Erwin Schrodinger (P) GS124 Nikola Tesla (P) GS125 John Vincent Atanasoff (P) GS126 Heinrich Hertz (P) GS127 Charles Francis Jenkins (P) GS129 Linus Carl Pauling (B & C) GS130 Friedrich Whilhelm Osteald (C) GS131 Svante August Arrhenius (C) GS132 Prof. S. R. Kashyap (B) GS133 Frederick Sanger (C) GS134 Kary Banks Mullis (C) GS135 Michael Smith (C) GS136 G. N. Ramachandran (P) GS137 Alfonso Corti (B) GS138 Ernst Mayr (B) GS139 Paul Ethralich (B) GS140 Thomas Young (P)



Photo size 45 × 60 cm

(A) Astronomer, (B) Biologist, (C) Chemist, (M) Mathematician, (P) Physicist




LAB SAFETY PHOTOS ENEW]

LSP06P Make sure sink is not blocked with paper & chemicals

Each Rs. 360.00

LAD GALETY BUL

LIEWING




Better equipments = better education.

GEMS OF PSYCHOLOGY

Size 31 × 43 cm Approx (GP01P - GP75P) Each Rs. 360.00 Size 45 × 60 cm Approx (GP01PS - GP75PS) Each Rs. 1100.00




GP01 Abraham H. Maslow GP02 Albert Bandura GP03 Alfred Adler Alfred Binet GP04 Aristotle GP05 GP06 B. F. Skinner GP07 C. L. Hull GP08 Carl G. Jung GP09 Carl R. Rogers GP10 Charles Bell Charles Darwin GP11 GP12 **Charles Sherrington** D.O. Hebb GP13 David Hume GP14 GP15 David Wechsler Dr. Cyril Burt GP16 E. B. Titchner GP17 GP18 E. C. Toleman E. H. Weber GP19 GP20 Edward L. Thorndike Edwin Guthire GP21 GP22 Emil Kraepelin GP23 **Erich Fromm** Erik Erikson GP24 GP25 **Ernest Jones**










GP51 GP52	Johannes P. Muller John B. Watson
GP53	John Dewey
GP54	John Locke
GP55	Joseph Wolpe
GP56	Julian Rotter
GP57	K. S. Lashley
GP58	Karen Horney
GP59	Kurt Goldstein
GP60	Kurt Koffka
GP61	Kurt Lewin
GP62	Max Wertheimer
GP63	Melanie Klein
GP64	Neil E. Miller
GP65	Raymond B. Cattell
GP66	Rene Descartes
GP67	Rollo Reese May
GP68	Sigmund Freud
GP69	Thomas Hobbes
GP70	Walter Mischel
GP71	Wilhelm Wundt
GP72	William James
GP73	William Mc-Dougall
GP74	William Sheldon
GP75	Wolfgang Kohler


FAMOUS PERSONALITIES IN COMPUTER SCIENCE



 $Size 31 \times 43 \ cm \ Approx (FCS01P - FCS12P) \\ Size 45 \times 60 \ cm \ Approx (FCS01PS - FCS12PS) \\ Each \ Rs. \ 1100.00 \\$

FCS01 Alan TuringFCS02 Charles BabbageFCS03 Dr. Vijay P BhatkarFCS04 George BooleFCS05 Lady LovelaceFCS06 Mark Zukerberg

FCS07Martin CooperFCS08Satya N NadellaFCS09Shiv NadarFCS10Steve JobsFCS11Sundar PichaiFCS12Tim Berners Lee



HEALTH & HYGIENE SECTION

HEALTH, HYGIENE & SANITATION

On a persistent demand from various Educational Institutions, NGO's, Rural Development Offices, Nursing Institutions we have recently published naturally coloured, useful and authentic charts incorporating all the modern researches and innovations on the subject. The charts are divided into two main topics as below :

HEALTH CARE SERIES

containing 10 Charts English & Hindi combined Size 50x75 cm.

- HC01 * Health Rules
- HC02 * Causes of Diseases
- HC03 * Prevention of Diseases
- HC04 * Effects of Alcohol
- HC05 * Tobacco & Habit Forming Drugs
- HC06 * Clean Body
- HC07 * Clean Water
- HC08 * Constituents of Food
- HC09 * Malnutrition
- HC10 Immunization

Laminated Each Rs. 84.00

* Also Available In

English - Kannada English - Malayalam English - Tamil English - Telugu Each Rs. 90.00

PREVENT THE DISEASES

containing 24 Charts English & Hindi combined

Each chart depicts the Causes, Symptoms, Treatments, care to be taken. Size 50x75 cm.

PD01	* Cholera	PD13	* Dysentry
PD02	* Malaria	PD14	Hepatitis
PD03	* AIDS	PD15	Heart Attack
PD04	Plague	PD16	Diabetes
PD05	Tuberculosis	PD17	Asthma
PD06	Leprosy	PD18	Arthritis
PD07	Influenza	PD19	Thyroid
PD08	Jaundice	PD20	Blood Pressure
PD09	Cancer	PD21	Dengue NEW
PD10	* Typhoid	PD22	Measles (NEW)
PD11	Viral Diseases	PD23	Food Poisioning
PD12	Chicken Pox	PD24	Poliomyelitis (Polio)
			Laminated Each Rs. 84.00

* Also Available In

English - Kannada English - Tamil English - Malayalam English - Telugu Each Rs. 90.00







Illustrations are selective. For orders refer the list above.

HEALTH & HYGIENE SECTION

DETAILED HUMAN PHYSIOLOGY CHARTS

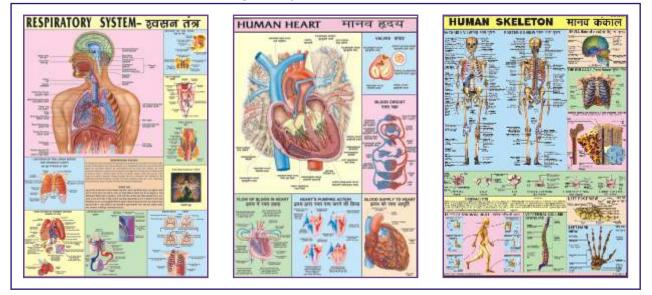
Printed in original colours. Everything requisite for thorough understanding of Human Physiology in its broad out line included. Each size 70 × 100 cm.

	Included
Laminated	
The Skeleton* [#]	HPM01
Human Muscles ^{*#}	HPM02
Blood Circulation* [#]	HPM03
Nervous System* [#]	HPM04
Digestive System* [#]	HPM05
Eye**	HPM06
Ear* [#]	HPM07
Kidney, Skin & Excretory Organs* [#]	HPM08
The Respiratory System* [#]	HPM09
Human Heart **	HPM10
	e Rs. 130.00 each
Endocrine System	
Reproductive (Male) [#]	HPM12
Reproductive (Female) [#]	HPM13
Human Embryology	
Lymphatic System	
	Each Rs. 140.00
English Only (Add E to the code)	
HPM16E Human Brain Eng Only	
HPM17E Human Teeth Eng Only	
Available in following languages al	
*English-Kannada(KN) *English-N	
[#] English-Tamil(TM) [#] English-T	elugu(TG)

<complex-block>

For English only. Add E to the above code

Price Rs. 150.00 each



ELEMENTARY HUMAN PHYSIOLOGY

HPS01 to HPS11 Elementary Human Physiology Available in English-Hindi only For details please see the first 11 charts given above. Size 50 × 75 cms

Laminated Each chart Rs. 84.00

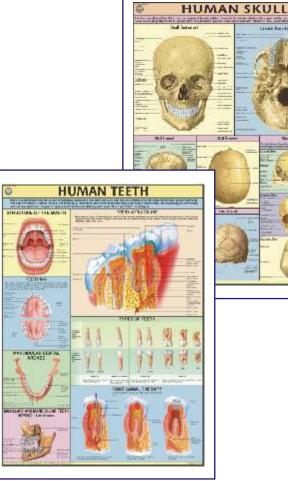
HEALTH & HYGIENE SECTION

OGY CHARTS D HUMAN PHYSIC

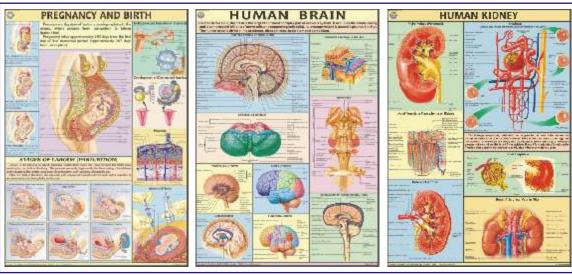
Printed on Synthetic in original colours . Everything requisite for thorough understanding of Human Physiology in its

broad out line included. Each size 70 × 100 cms. Available in English only. Price Each chart Rs. 200.00

The Skeleton	HP01S
Muscles	
Blood Circulation	HP03S
Nervous System	HP04S
Digestive System	
Eye	
Ear	
Kidney, Skin & Excretory Organs	HP08S
The Respiratory System	
Human Heart	
Endocrine System	HP11S
Reproductive (Male)	
Reproductive (Female)	HP13S
Human Embryology	HP14S
Lymphatic System	HP15S
Human Brain	HP16S
Human Teeth	HP17S
Pregnancy & Birth	HP18S
Human Kidney	HP19S
Urinary Tract	HP20S
Human Skull	
Ear, Nose, Throat	HP22S
Liver, Gall bladder & Pancreas	
Human Lungs	
Joints of the Body	
Immune System	
Human Skin	
Movable Joints (Synovial)	
Human Spinal Cord	
Menstrual Cycle	
Contraception (Birth Control)	HP31S
Vertebral Column	HP32S







HEALTH & HYGIENE SECTION

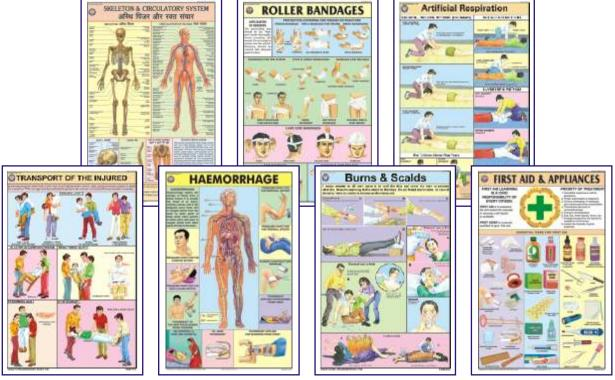
FIRST AID CHARTS

Each Chart size 50 × 75 cm - English and Hindi combined, Laminated

- FA01 Skeleton & Circulatory System : Gives the basic knowledge of human body.
- FA02 Triangular Bandages : Slings, knots and bandages for various parts of body.
- FA03 Roller Bandages : A protective covering for wound or fracture, methods of bandaging.
- FA04 Fractures : Simple & compound fractures, treatment of fracture in parts of body.
- FA05 Artificial Respiration : Showing Schafer's method, Silvestor's method & Holger Nielsen's method of artificial respiration. Outline of Respiratory system and what is suffocation.
- FA06 Transport of the injured : How to carry an injured person so that minimum movement of the injured portion is assured.
- FA07 Unconsciousness : Sun Stroke, fainting, epileptic fit, Infantile convulsions, drowning.
- FA08 Haemmorhage : Location of main arteries in the body and pressure points where when pressed, bleeding can be controlled.
- FA09 Electric Shock Treatment : How to remove live wires, treatment & whom to contact.
- FA10 Emergency Resuscitation : Mouth to mouth and Mouth to nose method. How to give external cardiac chest compression.
- FA11 Removal of foreign bodies from eye, ear, nose : Various precautionary methods to remove the foreign bodies and to ensure safety of organs.
- FA12 Burns & Scalds: Type of burns, treatment of chemical burns, clothing on fire.
- FA13 Snakes & Their Bites : Type of snakes, Identification of snakes on the basis of appearance, treatment of snake bite.
- FA14 Poisons and their Antidotes : Types of poisons, their symptoms & their treatment.
- FA15 First Aid & Appliances : What is First Aid, Qualities of a First Aider and essential appliances to give first aid.

Each Rs. 84.00

All the above Charts are available in English only also. Add E to the above code



Some Special Charts

CD05 Life saving first aid instruction size 70x100 cm STG21 Fire & Fire Extinguishers size 58 x 90 cm Rs. 150.00 Rs. 160.00

COLOURED CHARTS ON YOGA

Each Chart size 50 x 75 cms - Hindi & English combined, Laminated

Price Each chart Rs. 84.00

- A faithful study and following the instructions as laid down in these charts, a vast treasure of super powers can be explored and developed within ourselves. For all round Physical, Mental, Emotional, Intellectual & Spiritual development of mind and body.
- YOO1 1. Shuddhi Kriyas-Shat Karmas : Kunjal-Vaman Dhauti, Kapal Bhati, Ghrit Neti, Sutra Neti, Jal Neti, Vastra Neti, Dand Dhauti, Nauli Karma, Tratak, Basti etc.
- YOO2 2. Shankh Prakshalan : Kagasan, Tadasan, Triyak Tadasan, Triyak Bhujangasan, Kati Chakrasan, Udarakarashanasan, Shavasan.
- YO03 3. Surya Namaskar : A series of twelve steps, a complete exercise of all the parts of body. It makes the body strong, beautiful & active.
- YO04 4. Yog Mudras, Padmasan & Matsyasan : These remove Spinal & Cervical pain, Asthma, Diabetes, Mental weakness, Gastric troubles, Knee pain, Eye Defects.
- YO05 5. Paschimottanasan & Ardh Matsyendrasan : Spine becomes flexible and Elastic, the Abdominal organs-Digestive system, Nervous system are toned up.
- YO06 6. Vajrasan, Ustrasan & Supt Vajrasan : These remove cervical and slipdisc defects diseases of chest, lungs, heart, abdomen, kidney etc., excess fatness of Abdomen and back
- Y007 7. Bhujangasan, Shalbhasan, Dhanurasan & Mayurasan : Abdominal Organs are toned up. Spine is strengthened. Remove Gastic Intestinal disorders etc. Mental Powers are developed.
- YO08 8. Pawan Muktasan & Chakrasan : Keep Spine Young & Flexible. Improve Eye sight, Hearing, Smell Taste & Circulation of Blood to the brain.
- YO09 9. Sarvangasan & Halasan : Reduce fat, make arms, legs, Blood circulation, Digestive system, Liver strong and maintains youthful look etc.
- YO10 10. Bandhas & Pranayams : Mool Bandh, Jalandhar Bandh, Uddiyan Bandh, Mahabandh. Pranayam Mudra, Lomvilom Pranayam, Nadishodan Pranayam, Agnisar Kriya.
- YO11 11. Spine & Related Organs : Composition of spine, Positions of Psychic centres and Endocrine Glands are shown.
- YO12 12. Healthy Eye : Eye washing, tratak on rising sun, Eye exercises, Palming.


All the above Charts are available in English only also. Add E to the above code



Charts are laminated and fitted with plastic rollers.

DISPLAY SYSTEM

<u>MINATED BLACK OR GREEN BOARDS</u>



ENTIRELY A NEW CONCEPT IN LAMINATION

These replace glass blackboards. Most durable and smooth & hard surface. These are unbreakable. Complete with metal frame and hooks for hanging. Please indicate the shade preferred (Black or Green).

<u>Size in cm</u>	Size in inches	<u>Item code</u>	Price with regular frame	<u>Item code</u>	Price with heavy angle
80 × 60 cm	32"×24"	GB01RF or BB01RF	Rs. 1575.00	GB01HF or BB01HF	Rs. 1725.00
120×80cm	48"×32"	GB02RF or BB02RF	Rs. 2800.00	GB02HF or BB02HF	Rs. 3100.00
160 × 120 cm	64"×48"	GB03RF or BB03RF	Rs. 6100.00	GB03HF or BB03HF	Rs. 6600.00
240 × 120 cm	96"×48"	GB04RF or BB04RF	Rs. 7650.00	GB04HF or BB04HF	Rs. 8300.00

BLACK BOARD INSTRUMENTS

n Rs. 60.00 E	DS12	Chalk coloured Box of 50	each Rs. 20.00
	Black Board Geometrical Instruments Box : containing pair		
			r, scale & duster.
Rs. 160.00 n		•	
Rs. 190.00			each Rs. 375.00
Rs. 140.00		1 5	
n Rs. 30.00		DI03 Superior Quality Wooden	each Rs. 775.00
n Rs. 13.00 E	DI04W	Compass Wooden	each Rs. 150.00
n Rs. 12.00 E	DI04P	Compass Plastic	each Rs. 80.00
	Rs. 95.00 Rs. 160.00 Rs. 190.00 Rs. 140.00 n Rs. 30.00 n Rs. 13.00	Black B Rs. 95.00 of set s Rs. 160.00 made o Rs. 190.00 Rs. 140.00 n Rs. 30.00 n Rs. 13.00 DI04W	Rs. 95.00 Rs. 160.00 Rs. 190.00 Rs. 140.00 DIO1 Good Quality Plastic DIO2 Extra Superior Quality Plastic DIO3 Superior Quality Wooden DIO4W Compass Wooden

STANDS FOR THE DISPLAY BOARDS

DS52 DS53 DS54 DS55	Black Board Stand Small Black Board Stand Medium Black Board Stand Large Accessories Tray for Boards Powder Coated Collapsible Easle Nickelled Heavy base stand for boa	For Boards upto 90 × 60 cm For Boards upto 120 × 90 cm as illustrated For Boards upto 160 × 120 cm rds smaller than 90x60 cm	each Rs. 725.00 each Rs. 925.00 each Rs. 1600.00 Rs. 150.00 Rs. 1500.00 each Rs. 2000.00	A
	Nickelled Heavy base stand for boa	rds smaller than 90x60 cm		M
DS57	Nickelled Heavy base stand for boa	rds 90x60 cm or larger a pair will be required	l	1
		Р	er pair Rs. 4000.00	1

١

DISPLAY SYSTEM

NSIL'S WHITE BOARDS

A versatile presentation aid. It dispenses away the use of chalk on the black board. This is infact the cleanest method used in conference rooms and lecture rooms. These are framed with aluminium angle and large size boards can conveniently be used as projection screen for OHP and slide projectors. The instructor can write with a specially designed marker pens available in 4 beautiful colours and the writing can be wiped off with an ordinary cloth. The size and the rates are as below:-

			· · · · · · · · · · · · · · · · · · ·
<u>Size in cm</u>	<u>Size in inches</u>	With Regular Frame	With Heavy Frame
60 × 30		WB01RF Rs. 610.00	WB01HF Rs. 690.00
60 × 45	24" × 18"	WB02RF Rs. 840.00	WB02HF Rs. 930.00
90 × 60		WB03RF Rs. 1500.00	WB03HF Rs. 1680.00
120 × 60		WB04RF Rs. 2090.00	WB04HF Rs. 2325.00
120 × 90		WB05RF Rs. 3000.00	WB05HF Rs. 3250.00
150 × 90	60" × 36"	WB06RF Rs. 4550.00	WB06HF Rs. 5100.00
150 × 120	60" × 48"	WB07RF Rs. 4600.00	WB07HF Rs. 5200.00
180 × 120	72" × 48"	WB08RF Rs. 5750.00	WB08HF Rs. 6300.00
240 × 120	96" × 48"	WB09RF Rs. 7650.00	WB09HF Rs. 8300.00

WBM Marker Pen - Red, Blue, Black, Green set of 4.....Set Rs. 140.00 WB21 Duster for White Board Superioreach Rs. 35.00

KANSIL'S NOTICE BOARDS

A versatile system of displaying typed or handwritten notices with the help of drawing pins. The system is oriental but with a very modern and elegant look covered with Blazer Cloth and framed with aluminium angle. Available colours are green, blue or maroon. It is available in following convenient sizes :

Size in cm	Size in inches	<u>With Regular Frame</u>	With Heavy Frame
80 × 60		NB01RF Rs. 1700.00	NB01HF Rs. 1950.00
120 × 80		NB02RF Rs. 2925.00	NB02HF Rs. 3300.00
160 × 120	64" × 48"	NB03RF Rs. 5100.00	NB03HF Rs. 5550.00
240 × 120	96" × 48"	NB04RF Rs. 7100.00	NB04HF Rs. 7900.00



<u>GOLDSIGN[™] VELVET D</u>ISPLAY BOARDS

GSB01 GSB02 GSB03 GSB04	Size (in cm) (HxW) 30×15 cm 45×30 cm 61×45 cm 61×61 cm	Price per Board Rs. 640.00 Rs. 1240.00 Rs. 1980.00 Rs. 2350.00	GSB06 GSB07 GSB08	Size (in cm) (HxW) 91×61 cm 122×61 cm 122×91 cm	Price per Board Rs. 3400.00 Rs. 4400.00 Rs. 5900.00	COTO SECUR SAGARE DEDUCAV SPACES Sectores in Reverse Const Eact and Reverse Electronics
GSB26 Le GSB27 Le	etters/Figures etters/Figures	size size	12mm 25mm			Rs. 2.50 each Rs. 3.50 each

MAP STANDS

Painted.

GSB27 Letters/Figures GSB28 Letters/Figures

Map Storage

Stand

25mm (1") 37mm (1¹/₂") size size

Rs. 1800.00

Rs. 2200.00

Rs. 5.50 each

Each Rs. 1400.00

MAP DISPLAY STAND

DS103 The map hangs on the stand nearest

to the students; it is easy for the teacher also to emphasise on a point. All folding sturdily

built of iron pipes. Height Adustable. Very

convenient to carry from one class to another.



Better equipment will make the teaching more realistic.

MAP STORAGE STAND

maps made of iron painted.

Iron painted.

DS101 As illustrated for keeping 24

DS102 For keeping 36 maps made of



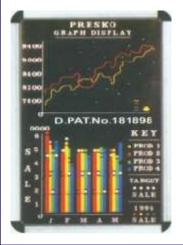
DISPLAY SYSTEM

PRESKOGRAPH AIDS & INTERCHANGEABLE BOARDS

It is a unique and effective system of interchangeable letters & figures and graph symbols with which any kind of information can be displayed in an elegent way by joint pressing the letters and figures and graph symbols in the closed perforated back ground. The same can be changed at your will.

It is ideal for instantaneous layout planning & the first hand Knowledge of coming events. These are must for institutions & offices.

Size of Panel		Total No. of	Price with frame				
with in cm	Frame in inches	Letters & Figures in each set	with letters		without letters		
45x30	18 × 12	250	PB02WL	1125.00	PB02	775.00	
61x30	24 × 12	305	PB03WL	1315.00	PB03	900.00	
61x45	24 × 18	410	PB04WL	1825.00	PB04	1275.00	
91x61 122x61 122x91	36 × 24 48 × 24 48 × 36	750 950 1050	PB05WL PB07WL PB08WL	3750.00 4550.00 5700.00	PB05 PB07 PB08	2590.00 3100.00 4100.00	
122x122	48 × 48	1150	PB09WL	7100.00	PB09	5300.00	
152x122	60 × 48	1350	PB12WL	9000.00	PB12	6900.00	
183x122 244x122	72 × 48 96 × 48	1350 1750	PB15WL PB16WL	10400.00 13750.00	PB15 PB16	8300.00 11000.00	



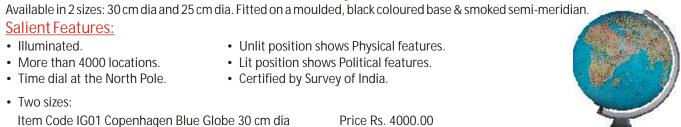
Extra letters and figures can also be had

PB26 ½" size	per 100	Rs. 135.00	PB33 Roman Type 1 ½"	per 100	Rs. 280.00
PB27 ¾" size	per 100	Rs. 150.00	PB34 Comma/ Full stop	per 100	Rs. 115.00
PB28 1" size	per 100	Rs. 165.00	PB38 Line Divider 6" long	Per 100	Rs. 350.00
PB29 1 1/2" size	per 100	Rs. 230.00	PB40 Direction Pointer	Per 100	Rs. 1400.00
PB30 2" size	per 100	Rs. 400.00	PB41 Sleek Pointers	Per 100	Rs. 150.00
PB31 Roman Type ¾" Size	per 100	Rs. 165.00	PB42 Nail Timble(Plucker)	Per 100	Rs. 925.00
PB32 Roman Type 1" size	per 100	Rs. 210.00			

ILLUMINATING GLOBES

Manufactured by Replogle Globes, USA, World's largest globe manufacturing company

Political-cum-Physical Globe



Item Code IG01 Copenhagen Blue Globe 30 cm di Item Code IG02 Sweden Blue Globe 25 cm dia Price Rs. 4000.00 Price Rs. 3000.00

ANATOMICAL MODELS

BONES & SKELETON MODEL



XC-101

Human Skeleton • Price Rs. 15590.00

- Size: 170 cm life size.
- Made of PVC plastic.
- Removable arms and legs.
- Features nerve branches, vertebral artery and hemiated lumbar disc.
- Skull includes movable jaw, cut calvarium, suture lines and three removable lower teeth.
- Mounted on a sturdy 40cm wide base.
- Washable & Unbreakable
- Ideal for teaching the basics of human anatomy.

XC-101A Human Skeleton

With Muscles & Ligaments

• Price Rs. 27800.00

- Life size 170 cm
- With muscles & ligaments
- On pelvic mounted stand with 40cm wide base.
- The skeleton allows you to demonstrate the hand painted muscles origins & flexible joints ligaments.
- This skeleton is made of durable plastic.
- Skull includes movable jaw, cut calvarium, suture lines and three removable lower teeth
- Washable & Unbreakable
- Ideal for teaching the basics of human anatomy.



KC-102B



SK046 Mini Skeleton

- Price Rs. 1550.00
- Real life Model
- Detachable joints & Durable Parts

XC-105C

ABS Stand

XC-105C

Didactic Flexible Vertebral

Column with Pelvis

• Price Rs. 6340.00

• This model has a fully flexible spine

throughout and features different

sections of the spinal column in

different color: cervical vertebrae.

thoracic vertebrae, lumbar

vertebrae, sacrum and the coccyx.

• Size: 46 cm(18")

XC-102B

Human Skeleton

- Price Rs. 5450.00
- Size 85cm Medium.
- Made of PVC plastic.
- Shows nerves and blood vessels.
- Depicts the position, course & distribution of main arteries & peripheral nerves
- Can be employed as a visual aid in the instruction of anatomy to students of medicine.

XC-126

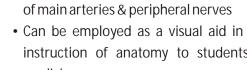
Vertebral with Pelvis & Femur Heads

• Price Rs. 5990.00

- I ife size model
- Shows all significant features of each vertebra, including spinal cord, nerve roots, the vertebral artery, a herniated disc and vertebral notch etc.
- Special features : inflexible 72 cm tall vertebral column complete with pelvis, femur heads, sacrum, occipital bone, vertebral artery, all nerve branches and herniated lumbar disc.
- Deluxe chrome stands 85 cm high.









ANATOMICAL MODELS



XC-109 Shoulder Joint

• Price Rs. 1390.00

- Size: 16 × 12.5 × 20cm. Life size.
- Ball and socket joint.
- To illustrate abduction, adduction, anteversion, retroversion & internal/ external rotation.
- Includes flexible artificial ligaments.

XC-111 Knee Joint

• Price Rs. 1390.00

- Size: 12.5 × 12.5 × 32cm.
- Hinge joint, Synovial joint
- Life size, on stand.

XC-113

• Demonstrates flexion, extension, and internal/external rotation. Includes flexible, artificial ligaments.

• Hinge joint.

• Gliding joint.

• Natural Size.

XC-113A

Life-Size Foot Joint with Ligaments • Price Rs. 1590.00

• Demonstrate all of foot functionality and

the external anatomical structures.

XC-113 Foot Joint

• Price Rs. 1390.00

• The model is made of PVC.



N. C. KANSIL & SONS, NEW DELHI

ligaments.

XC-110 Hip Joint • Price Rs. 1390.00

XC-110 • Life size, on stand. Ball and socket joint Demonstrates anteversion, retroversion, abduction & internal/external rotation. Includes flexible, artificial

XC-112 Elbow Joint • Price Rs. 1390.00

- Size: 12.5 × 12.5 × 32cm. Hinge joint, Pivot joint
- Life size, on stand
- · Demonstrates flexion, extension, and internal/external rotation of the radius.
- Includes flexible, artificial ligaments.



XC-114 Hand Joint

- Price Rs. 1390.00 • The model is made of PVC plastic.
- Hinge joint.
- Saddle joint.
- · Condyloid joint
- Natural size.

XC-114A

Life-Size Hand Joint with Ligaments

- Demonstrate all of hand functionality and the external anatomical structures.
- Including flexible, artificial ligaments. Made of PVC plastic. Natural size.

ZX-1601 Bone Microstructure

• Price Rs.4500.00

- Made of HSP resin having long durability.
- Size: 30x20x16 cm.
- Total 19 positions are shown.
- 3-D section of a lamellar bone.
- Model shown various planes in cross and logitudinal section.
- The model helps to understand the typical

elements of a lamellar bone along with the Volkmann and Haversian system, spongy and compact parts, endosteum, cortical substance and osteocytes.



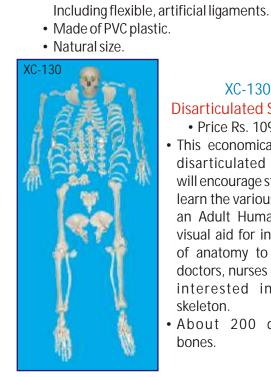


KC-114A

• Price Rs. 1590.00







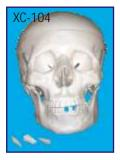
XC-130

Disarticulated Skeleton • Price Rs. 10900.00

- This economical life size disarticulated skeleton will encourage students to learn the various bones of an Adult Human. It is a visual aid for instructions of anatomy to students, doctors, nurses or anyone interested in human skeleton.
- About 200 different bones.

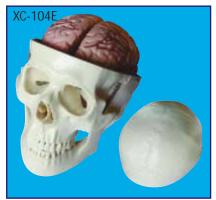


113A XC.



XC-104 Life Size Skull • Price Rs. 2090.00

- This economical life-size adult plastic skull features a moveable jaw, cut calvarium, suture lines and 3 removable lower teeth-incisor, cuspid and molar.
- Dissectible into 3 parts.



XC-104E Skull Model with 8 Parts Brain • Price Rs. 4740.00

 This Model is based on XC-104, includes 8 parts brain: frontal & parietal lobe, temporal & occipital lobe, encephalic trunk & cerebellum.



XC-123 Adult Male Pelvis • Price Rs. 2020.00



XC-104C

- ZX-1201 Human Fetal Skull • Price Rs. 1590.00 • Made of HSP resin having long
- durability.
- Natural size. Movable lower jaw.
- Total 41 parts labeled.
- Beautifully painted in colours.
- Showing incomplete ossification of skull bones, fontanelles, frontal and parietal eminences, various skull bones like occipital, temporal, sphenoid, frontal, mandible and maxilla.



XC-124 Adult Female Pelvis • Price Rs. 2020.00

These model sizes are just the same as realities and made of PVC plastic. Comparing a model of male pelvis with a female one, the differences between the two can be listed as following: Male Female

- Pelvis shapes
- Pelvis cava
- Aperture pelvis Superior Heart-like
- Sacrum
- Angles of pelvis arch
- Symphysis pubica
- Long and narrow Like a funnel Heart-like Long and narrow 70-75 degree Long and narrow

Female Short and broad Like a barrel Rounded Broad and short 90-100 degree Short and broad

ANATOMICAL MODELS

XC-104C Life Size Coloured Skull • Price Rs. 2990.00

 This is advanced model of XC-104 life-size skull, bones painted in different colors for precise study. Can be disassembled into 3 parts.





ZX-1202 Human Skull Model Dx. • Price Rs. 3490.00

- Made of HSP resin having long durability.
- Size: Natural size.
- Dissectible into 3 parts with moveable jaw, cut calvarium.
- Well illustrated and informative.
- Model is accurately made from actual specimen references, photographs and encyclopedia reference under expert guidance.
- Model is a great teaching tool for anatomy lessons.



XC-125 Female Pelvic Muscles & Organs • Price Rs. 2860.00

- Natural size.
- Made of PVC plastic.

Our equipments will raise the standard of your institution.

Aduli • Pri

ANATOMICAL MODELS

ZX-1100E

Human Torso

Small

(23 parts)

• Price Rs. 3200.00

• Size: 46 x 24 x

Mounted on a

plastic base.

12.5 cm.

HUMAN TORSO M



MK064

XC-204 Unisex Torso 23 parts 85CM • Price Rs. 15290.00

• Size: 33.5" tall (85cm), Made of PVC plastic.

- · Features an exposed spine with removable vertebra and spinal cord segments.
- Interchangeable male and female genitalia.
- The female organs include a fetus in the womb.
- Dissectible into 23 parts: torso, female breast plate, head, eyeball, brain, vertebra spinal nerves, lung (2 parts), heart (2 parts), liver, kidney, stomach (2 parts), intestines
 - (4 parts), male genitalia (2 parts), female genitalia with fetus (3 parts).

• Mounted on a plastic base.

MK064 Visible Expectant Mother **Anatomy Kit** • Price Rs. 8250.00

- Size 55 cm. • Dissectable in 48 pieces.
- Detailed instruction manual included.
- This visible anatomy model realistically shows the important parts of human body. Learn how body works by taking the model apart & see how the different organs work together to keep us alive & healthy.



MK050 Human Torso

• Price Rs. 8190.00

- Hand Painted in Vivid & Natural Colours.
- 50cm High

100E

- 11 Dissectible Parts
- ABS Base
- Fully Illustrated Colour Instruction Manual.



ZX-1606

ZX-1301A

Human Digestive System • Price Rs. 4500.00

4EST

- Made of HSP resin.
- · Life size relief model of human digestive system in median section dissectible into 3 parts.
- Duodenum, caecum and rectum are opened. Rectum is unfolded.
- Transverse colon and front half of the stomach are removable.
- The model features the oral cavity, pharynx, esophagus, stomach, liver with gall bladder, pancreas, GI tract and spleen.
- Shown 56 positions.
- Mounted on wooden frame.
- Size: 40x80 cm.



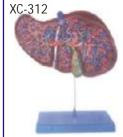
SY

XC-311 Liver, Pancreas and Duodenum Model

- To study the basic structure of the liver, spleen, blood vessels, pancreas, pancreatic duct, abdominal aorta & inf. vena cava.
- Life-size. Dissectible into 3 parts.
- Made of PVC.
- Size:23x12.5x26cm.

XC-312 Liver Model

- Price Rs. 3350.00
- · An economical way to study the basic structure of the liver. The complex vessels network in the opened liver, displayed in different colors on this model : hilus vessels, extra-hepatic and intra-hepatic bile ducts.



• Liver mounted on stand.

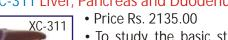
ZX-1606 Intestinal Villi

• Price Rs. 1950.00

- It is made of advanced HSP resin. Mounted on strudy wooden base.
- Highly enlarged replica model of villi section of small intestine.
- 3D model shows one entire villus, one sectioned villus with arterioles and venules and one sectioned villus with lymphatic vessels. The model also shows different muscle layers in section.
- Size: 31 x 20 x 43 cm
- 17 parts labeled in total

ENEW

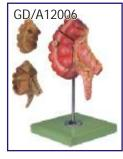
A vivid display will go deep down in the memory.



ZX-1402 Human Stomach, Pancreas & Duodenum

• Price Rs. 2100.00

- Made of HSP resin having long durability.
- Total 70 parts are labeled.
- Size: 20x15x10 cm
- · Model shown different layers of stomach wall.
- Separated into 3 parts.
- Mounted on stand with base.
- Model depicts lower esophagus, associated blood vessels and sectioned duodenum and pancreas (revealing large ducts up to its aperture).



7X-130

• Price Rs. 3530.00

- Made of advanced PVC.
- Mounted on a stand, Natural size. Shows wall of the caecum & appendix.
- Separated into 2 parts
- Shows 17 positions



ANATOMICAL MODELS ZX-1408

ZX-1408 Stomach

- Price Rs. 1990.00
- The model shows different muscle layers of stomach wall.
- Model shows lower esophagus, vessels and nerves.
- Model is on stand. Size : 17x16x25 cm. 36 parts labeled in total. Model is in 2
- parts.

XC-306 Stomach Model

- Price Rs. 1820.00
- GD/A12006 Appendix and Caecum Made of hard plastic, Magnified 2 times the natural size.
 - Shows the morphology of the stomach in a distended state.
 - With the longitudinal section, the model shows the structures of the gastric folds, pyloric valve, pyloric sphincter muscles, gastric mucosa and the transitional mucosa of the gastric-esophagus.



HEART & CIRCUI

- ZX-1302 Human Circulatory System • Price Rs. 4500.00
- Made of advanced HSP resin.
- Half life sized relief model.
- Mounted on wooden base.
- Model shows following anatomical structures : Arterial and venous system, Heart showing chambers, Liver, Spleen, Lung, Kidneys, Partial skeleton.
- 81 parts labeled in total.

PD002 Heart Model


• Price Rs. 2090.00

- Full Size.
- Durable ABS Base.
- Detachable Cover Piece.
- Highly Realistic Decoration.

ZX-1500 Blocked Artery Model • Price Rs. 1450.00

- The model shows 4 stage cross section of narrowing of an artery deu to build up of cholesterol and plaque.
- Four stages depict normal artery, fatty streak, fibrous plaque & blockage in order.
- All stages rotate on a hinge pin.
- Size: 12x8x4 cm.

ZX-1611E Blood Groups Model • Price Rs. 1750.00



- The model shows eight blood types ie. blood type A-/A+/B-/B+/AB-/AB+/O-/O+(according to the presence or absence of antiges & Rh factor. Mounted on board. • Size : 60 x 25 x 6 cm.
- 12 parts labeled in total.

ZX-1500

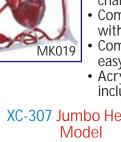
- routes of the systemic & pulmonary circulation.
- times enlarged.

ZX-1405E Human Heart (7 Parts)

- Price Rs. 1750.00
- Model is sectioned to expose ventricles, artria, and valves.
- Model also depicts blood vessels of heart and heart musculature in detail.
- Size: 20 x 20 x 22 cm.







- A 3-D working plastic heart model with clear chambers. Squeeze bulb pumps simulated blood through clear heart
- chambers just like real one. • Complete heart model scale with display stand.
- Complete instruction manual, easy to assemble.
- Acrylic Paints & Brush are included.

XC-307 Jumbo Heart

- Price Rs. 2750.00

- Size: 25 × 23 × 23 cm. • Made of PVC plastic. • Clear conception of



MK019 Pumping Heart


• Price Rs. 1670.00

Dissectible into 3 parts. 4

Better equipments give better results.

PD002

ANATOMICAL MODELS



ZX-1604 Skin Model • Price Rs. 1650.00

- Model shows 3-D section of human skin.
- Size: 21x10x25 cm.
- The model represents differentiated skin layers, hair, sweat glands, sebaceous glands, blood vessels, nerves and receptors for detailed examination.
- Model is mounted on sturdy wooden board for easy display.
- 35 parts labeled in total.
- Made of advanced HSP resin having long durability.

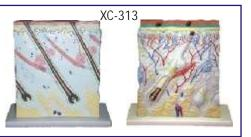
ZX-1401 Human Skin

- Price Rs. 1100.00
- The skin relief model of a skin section of the head.
- Made of HSP resin with long lasting durability.
- Size : 30x35 cm
- Delivered on sturdy wooden base.
- Skin section portrays the anatomy of the skin at 70 times life size and shows :- Representation of hair follicles with sebaceous glands, Sweat glands, Receptors, Nerves, Blood Vessels, Different layers of the skin.
- Total 31 parts are labeled.





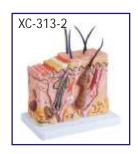
<u>SKIN & EAR</u>



XC-313 Skin Model Enlarged • Price Rs. 2140.00

- A greatly enlarged (105 times) cross sectional view of the human skin showing three layers-epidermis, dermis, hypodermis, structures of the human scalp and a close-up view of a hair follicle, sweat gland, fatty tissue, sebaceous gland, blood vessels & nerves. Front, side and back view.
- Mounted on a plastic base.
- Size: 27 × 10 × 31cm.

ZX-1401



XC-313-2 Skin Block Model • Price Rs. 3450.00

- This model shows a section of human skin in three dimensional forms. Hair, sebaceous and sweat glands, receptors, nerves and vessels are shown in detail.
- 70 time enlarged.

XC-303C Ear Model New Style Giant Size • Price Rs. 2290.00



- Dissectible in 6 parts.
- Made of PVC Plastic.
- Size 33x15x23 cm.

XC-316 Giant Eye Model

• Price Rs. 2090.00

- Size: 15.5cm. Made of PVC. Mounted on a plastic stand. 6 times enlarged Model. The different parts of the eyeball model are detachable.
- Tunica external: showing cornea and sclera with attachments of ocular muscles and optic nerve.
- Tunica media: showing the iris, the ciliary body and the chorioid. Tunica interna is retina.
- Refraction media: showing the lens and the vitreous body.

ZX-1410 Eye model on Stand

• Price Rs. 1430.00

- Model is highly magnified (6 times enlarged).
- Ideal for basic anatomical study of eye. shows sclera, cornea, eye muscle attachments, iris, retina, optic nerve & venels.
- Mounted on a removable stand.
- Model is in 7 parts.
- Size : 15x15x32 cm.



XC-316B Eye with Orbit • Price Rs. 4690.00

- The model shows the eyeball with optic nerves and muscles in its natural position in the bony orabit.
- Dissectible into 10 parts.
- 3 times enlarged.



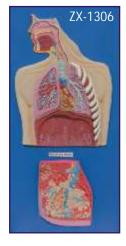




RESPIRATORY SYSTEM

ZX-1306 Human Respiratory System

• Price Rs. 4500.00



XC-309

- Made of advanced HSP resin.
- Size : 40x80cm. Mounted on wooden sturdy base board for easy display.
- Well illustrated and informative.
- Upper half of the model displays nasal cavity, oral cavity, trachea, bronchia, bronchial tree in pulmonary lobe, right and left lungs cut open, heart in situ, pulmonary blood vessels and diaphragm with muscles attached to it.
- 24 positions are marked in upper part model.
- · Lower half of the modie shows enlarged pulmonary acinus displaying pulmonary alveoli, alveolar saccules, bronchial artery and veins and alveolar capillary network.
- Total 14 positions are marked in lower part model.
- Model is accurately made from actual specimen references, photographs and encyclopedia reference under expert guidance.

XC-309 Model of the Anatomical Nasal Cavity • Price Rs. 1340.00

- This model helps the students to understand:
- External nose : shows the section of the nasal bones and cartilages.
- Nasal cavity : on the lateral nasal wall show the superior, middle and inferior nasal chonchae project medially into the nasal cavity forming the superior, middle and inferior nasal maxillary sinuses.
- Paranasal sinuses : shows the frontal, sphenoid and maxillary sinuses.

XC-301 Human Larynx Model Magnified • Price Rs. 1290.00

- Size : 11.5×11×24 cm, 3 parts dissectible.
- A functional model, On base 3 times enlarged.
- Shows movements of epiglottis & cartilages in the voice box.

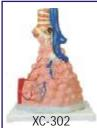


• Helps to

understand the morphology & structure of the respiratory tract and phonetic organ.

XC-302 Pulmonary Alveoli Model Magnified • Price Rs. 1820.00

- Size: 26 × 15 × 35 cm.
- Made of PVC plastic and mounted on plastic base.
- The model shows the small branches of principal bronchus:



XC-330

- Section of bronchiole of no cartilage. •The relation between
- pulmonary alveoli & terminal bronchiole.
- The structure of alveolar sac and alveolar duct
- The capillary rete in the alveolar sapta.

XC-330 Model of the Transparent Lung Segment

- Price Rs. 5490.00
- Presents 10 segments in the right lung and 8 in the left. The distributions of the bronchial tree can be observed through the transparent lungs.
- Right lung: right upper lobe (3 segments), right middle lobe (2 segments), right inferior lobe (5 segments)
- Left lung: left upper lobe (4 segments), left inferior lobe (4 segments).
- Distribution of the bronchial tree: right bronchus, left bronchus.
- Hilus of lung. The lung made of transparent plastic. The trachea & bronchial tree is made of PVC.



XC-320 Larynx, Heart and Lungs Model

- Price Rs. 6090.00 • Life size.
- Dissect able in 7 parts.
- Made of PVC plastic.
- Size 36×23×12 cm.




XC-324 Model of the Head • Price Rs. 4320.00

- The relief model of human head shows
- all relevant structures is great details.
- The high quality model is delivered on a base board for easy display
- Natural size.
- Showing interior parts of the oral cavity and pharynx with network of vessels.

Ready stock - rates competitive.

S-33





N. C. KANSIL & SONS, NEW DELHI

EXCRETORY SYSTEM

XC-331

Male Urogenital System • Price Rs. 1870.00

- This is intended for schools as a visual aid in teaching physiology and hygiene to help the students to understand the external features of the urogenital system of the kidney, urinary bladder, penis and testicle.
- Made of PVC Plastic.
- Size 20x20x50 cm.

ZX-1303 Human Excretory System

- Price Rs. 4500.00

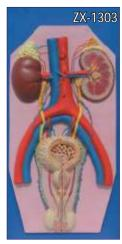
XC-331

XC-332

Female Urogenital System • Price Rs. 1870.00

- This model serves as a teaching model for teachers to teach the female urogenital system. The model shows kidney, ureters, urinary bladder, uterus, accessories of uterus, vagina, ovary membrane, ligaments, uterus ligament and its artery etc.
- Made of PVC plastic.
- Size 20x20x50 cm.



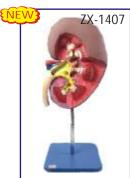


- Model is made of advanced HSP resin to maintain long durability.
- Delivered on wooden baseboard for easy display.
- Size : 40x80 cm. 36 parts are labeled in total.
- Model of human excretory system shows the structures of the retroperitoneal cavity which includes : descending aorta, inferior vena cava, renal veins and arteries, ureter, urinary bladder cut open to show trigone and other structures, adrenal glands, both kidneys, iliacal vessels and prostate gland.
- Left kidney and left adrenal gland in section.
- Model also shows testis and penis in section.
- The model has anatomical details that makes it a great teaching aid.



XC-310-3 Human Kidney with Adrenal Gland • Price Rs. 1680.00

- Life-size model features the kidney, adrenal gland, renal and adrenal vessels and upper portion of the ureter.
- Dissectible into 2 parts to reveal the cortex medulla, cortex vessels and renal pelvis.
- Model can be removed from the stand for instruction and patient education.
- Size: $12.5 \times 12.5 \times 20$ cm.



- ZX-1407 Kidney • Price Rs. 1700.00
- Model shows a longitudinal section of the left kidney.
- Mounted on stand.
- Size : 3 times on life size.
- · 31 parts labeled in total.



ZX-1603 Kidney Microstructure

• Price Rs. 4500.00

- It is made of advanced HSP resin and is mounted on strudy wooden base for easy display.
- Size: 30x20x24 cm & 45 parts are labeled in total.
- Beautifully painted in advanced colours.
- A complete 3-D model shows 5 sides view of following structures in great details : kidney in section, parenchyma of kidney and nephron, renal corpuscle and arrociated structures, loop of henle and associated structures.

XC-333 Urinary System Model • Price Rs. 7690.00

- The Model shows the structures of retroperition alcavity, pelvis with bones and muscles, inferior venacava, aorta with its branches, upper urinary tract, kidney with adrenal gland, ureter, bladder, etc.
- Dissectible into 4 parts.





REPRODUCTIVE SYSTEM

ZX-1304 Human Reproductive System Male

• Price Rs. 4500.00

- Made of HSP resin for long durability. • Upper half part shows median section of the system Showing
 - internal organs (accessory organs) epididymis, vas deferens, ejaculatory ducts, urethra, seminal vesicles, prostate gland and bulbourethral gland. External structures shown are penis, scrotum and testicles.
 - Total 24 parts are labeled in upper half model.
 - · Lower half shows the model of scrotum and contents alongwith the penis.
 - Total 17 parts are labeled in lower half model.

ZX-1403E Male Pelvis Small (Magnetic) • Price Rs. 1150.00

- Median section model shows male genital organs in normal position.
- Model is mounted on board.
- Model is in 3 parts.
- Size: 25x25x8cm.

ZX-1304



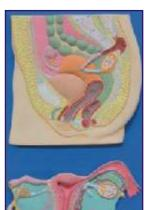
ZX-1305 Human Reproductive System Female • Price Rs. 4500.00

- Made of advanced HSP resin.
- Upper half model shows both ovaries, left ovary in section, fallopian tubes with fimbriae, uterus, cut open vagina to show vaginal folds and cervix, bladder with cut open urethra, labia and rectum.
- Total 20 positions are marked in upper half model.
- Lower half model shows adnexa of uterus.
- Total 36 positions are marked in lower half model.
- Size: 40x80 cm

ZX-1404E

Female Pelvis Small (Magnetic) • Price Rs. 1150.00

- Median section model shows female genital organs in normal



ZX-1305



BRAIN & NERVOUS SY

ZX-1307 Human **Nervous System** • Price Rs. 4500.00

- Half life size relief model.
- Made of HSP resin.

XC-308

- Delivered on wooden base.
- · Model show central and peripheral nervous system, including spinal nerves radiated from CNS.
- 39 positions are displayed.



ZX-1602 Neuron

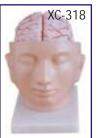
• Price Rs. 3300.00

- · Motor neuron model in threedimension.
- Made of high grade synthetic polymer. • Size: 30x20x12cm
- The membranous covering has been cut away to expose the cytological ultra structure.
- ZX-1602

- Model shows branching dendrites, myelin-wrapped axon and node of Ranvier. A section of the axon can be lifted off to view the tightly-wound layers of the enveloping myelin sheath, neurolemma and the schwann cell.
- Total 19 positions are marked in the model.

XC-308 Brain with Arteries

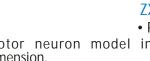
- Price Rs. 1860.00
- Made of PVC plastic.
- Dissectible into 8 parts. On base.
- Natural size: 18.5×14×13.5cm. • External features of the brain: cerebral hemisphere, brain stem, cerebellum.
 - The arterial supply of the brain: sources, vertebral, internal carotid arteries, arteria supply of the cerebellum and cerebrum.



XC-318 Brain With Arteries on Head • Price Rs. 3990.00

- This model shows the brain structure inside the skull. Two halves brains can be disassembled into: frontal with parietal lobes, temporal with occipital lobes, halt of brain stem, half of cerebellum.
- Life-size, dissectible into 9 parts.

A vivid display will go deep down in the memory.





position. Model is mounted on board. • Model is in 2 parts. • Size: 25x25x8 cm.

ZX-1409E Head, Brain and Eye

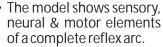
• Price Rs. 3300.00



- Detailed model of head is in 4 The model shows sensory, parts with 2 parts brain and eye with optic nerve.
- Model shows natural position of nose, mouth cavity, pharynx, occiput & skull base.
- Mounted on board. Life size

ZX-1610E Reflex Arc

• Price Rs. 1925.00



- Mounted on sturdy wooden base for easy display.
- Size: 30x40x3 cm.

The Manikin is the only manikin in the market which includes both Adult and Child CPR simulator in one product. • Economic and profitable

• Light weight: 2.2 Kg makes easier storing and transport

product.

for trainers.

• 22 parts labeled in total.





MB001B+ (AD) CPR Training Manikin Advance (Torso) • Price Rs. 17000.00

- Features and Function:
- Two in one simulator
- · Exclusive three position selector dial
- Breathing function : Real-like system
- Jaw thrust maneuver
- AED training
- Ultra hygienic
- Accessories & Beg, Face shield (set of 5).

MB001 (AD) CPR Training Manikin Advance (Torso) • Price Rs. 15000.00

MB001 (AD) same above but without accessories.

• Price Rs. 15000.00 MB001B+

- Adult & child position include a clicking sound for checking the correct compression depth according to Guidelines 2015.
- The selector on the back allows to chose Adult or Child position.
- "N" position on the selector allows to check without a clicking sound and without depth limit the acquired skills.

MB001B+ CPR Training Manikin (Torso)

- The Manikin breathing system is real and exclusive on the market.
- The unique valve design allows to be connected nose-mouth-lung.
- The non-return system of the valve doesn't allow students inhale air from the lung bag helping to avoid Contagions.
- If the exclusive articulated head is not tilted properly and the nose is not pinched there will be no chest rise.
- Manikin is essential as complement of the AED trainer (not included).
- The torso design of Manikin and its size is proper to use AED trainer.
- The Manikin skin material is proper for using AED training pads and easy cleaning.

MB001 CPR Training Manikin (Torso)

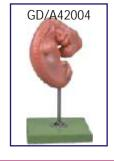
• Price Rs. 13000.00

MB001 Same as above but without accessories.

GYNAE & OBSTETRIC MODLES

GD/A42004 **Embryo Model** • Price Rs. 3420.00

- Mounted on stand.
- Made of Advanced PVC.
- 4 weeks old embryo.
- Shows 12 positions.



GD/A42010/1 Human Placenta

• Price Rs. 3420.00

- Mounted on stand. • Made of Advanced PVC.
- Shows the structure of placenta and the relation between placenta and umbilical cord.
- 7 positions are displayed.



DENTAL MODELS



TH001 Dental Care Model

- Price Rs. 3040.00
- 2 Times Full-Size
- Giant Teeth with
 Toothbrush



TH002 Dental Model Small

- Price Rs. 1320.00
- 1.5 × Model with Hinge



ZX-1411 Dental Care Model

- Price Rs. 1425.00Highly enlarged
- dental model with normal tooth brush.
- Size : 22x16x15 cm.

BUILD YOUR ANATOMY MODELS

New Type of Puzzle • Highly Detailed Finish • Collectible Quality • Dissectable in Small Parts • Display Stand •



SK007 Eyeball Anatomy Model

• Price Rs. 1500.00


- Size 14 cm
- 35 pieces set.



SK009 Heart Anatomy Model • Price Rs. 1500.00

• Size 14 cm

• 31 pieces set.



SK010 Cranial Nerve Skull Anatomy Model • Price Rs. 1500.00


- Size 9 cm
- 39 pieces set.

COMMUNITY HEALTH MODELS

- Made of high grade materials having long durability
- Mounted on sturdy wooden frame for easy display
- Supplied with well illustrated informative literature

COMMUNITY HYGIENE

ZX 7101 - Sanitary Well	Price Rs. 5000.00
ZX 7102 - Insanitary Well	Price Rs. 5000.00
ZX 7103 - Deep and Shallow Well	Price Rs. 5000.00
ZX 7104 - Deep Tube Well	Price Rs. 6000.00
ZX 7105 - Step Well	Price Rs. 5500.00
ZX 7106 - Berkefeld Filter	Price Rs. 5000.00
ZX 7107 - Slow Sand Filter	Price Rs. 6500.00
ZX 7108 - Rapid Sand Filter	Price Rs. 5500.00





- Well labeled parts
- Beautifully painted in bright colors
- Model is a great teaching tool for nursing students

ENVIRONMENTAL SANITATION

- ZX 7201 House Drainage SystemPrice Rs. 6500.00
 ZX 7202 Chamber Type IncineratorPrice Rs. 6500.00
 ZX 7203 Activated Sludge ProcessPrice Rs. 6500.00
 ZX 7204 Bore Hole LatrinePrice Rs. 5000.00
 ZX 7205 Dug Well Latrine (Pit Latrine) ..Price Rs. 5000.00
 ZX 7206 Trench LatrinePrice Rs. 5500.00
 ZX 7207 Septic Tank LatrinePrice Rs. 6000.00
 ZX 7208 Biogas PlantPrice Rs. 6500.00
 ZX 7208 Gradual chulksPrice Rs. 6500.00
- ZX 7209 Smokeless ChulhaPrice Rs. 6000.00





SCIENCE KITS

TELESCOPES & BINOC

10 x 50MM BINOCULARS (BN1050)

• Price Rs. 3500.00



- 10x magnification
- Focussing Knob
- Neck strap
- Eye piece with rubber coating
- 50mm dia objective
- Rubber covered body
- Superior Lenses

20 x 50MM BINOCULARS (BN2050)

- Price Rs. 4000.00
- 20x magnification
- Same as above.

TS302

TELESCOPE (TS302)

• Price Rs. 2500.00

- 20×.40×.60× Eyepiece
- 30mm Objective Lens
- **Diagonal Mirror**
- 41cm (16") ABS Body
- Handy Adustable Knob
- 25cm (10") Tripod

8 x 40MM BINOCULARS (BN840) • Price Rs. 2500.00

- 8x magnification
- Focussing Knob
- Neck strap
- Eye piece with rubber coating
- 40mm dia objective
- Rubber covered body
- **Superior Lenses**

MODE **`KF**]

BN840



Age

ZX-4100E ROCKET MODEL • Price Rs. 940.00 • Small size. Height 44 cm.

ZX-4101E ROCKET MODEL

• Price Rs. 1300.00



MICROSCOPES

MICROSCOPE SET (MS006)

Power 100x-300x-600x set of 28 pieces as detailed

(For use upto middle class)

- 20 cm Microscope
- Prepared Slides-2
- Blank Slides-6
- Statical Slide Covers-6
- Blank Labels-6
- Pair of Tweezers-1
- Collecting Vials-2

with Light & Projector Power 100x-900x Set of 63 pieces (For use upto secondary level)

- objective Lenses & Die-Cast Body-1
- Huygen's Eyepiece 12x-18x Zoom-1

• 23 cm Microscope with 8x, 25x, 50x

- Micro-Data Bank-1
- Micro Slicer-1
- Blank Slides-12, Cover Glasses-12
- Blank Labels-12, Spare Bulb-1
- Statical Slide Covers-12
- Vial of Eosin-1, Collecting Vials-2
- Vial of Gum Media-1

MS002

- Window Box Size: 8³/₄"×3¹/₂"×8¹/₂" MICROSCOPE SET (MS002)
 - Price Rs. 4050.00
 - Stirring Rod-1, Petri Dish-1
 - Vial of Methylene Blue-1
 - Scalpel-1, Needle-1
 - Pair of Tweezers-1
 - Condenser Lense Cap-1
 - Graduated Cylinder-2
 - Instruction Manual-1
 - Window Box Size: 15½"×3¼"×13¾"
 - Safety Goggles-1

MS006

- Per Set Rs. 1950.00
 - Stirring Rod-1 • Spare Bulb-1

 - Condenser Lense Cap-1 • 3x.6x Magnifier-1

Instruction Manual

N. C. KANSIL & SONS, NEW DELHI

SCIENCE KITS

SCIENCE TEACHING KITS

CHEMISTRY LAB KIT (CM001) • Price Rs. 2750.00

• (2) Measuring Spoons

• (6) Filter Papers

- (10) Chemicals
- (8) Litmus Papers
- 80 ml Glass Beaker
- (2) Test Tubes with Stoppers
- Test Tube Rack
- Test Tube Holder
- (2) Stopper-Corks
- (3) Stopper-Corks with Holes
- (3) Glass Tubes
- Rubber Tube
- Spout Brush
- Funnel
- Stirring Rod Safety Goggles

Alcohol Lamp

• Instruction Manual with 130 **Experiment Procedures & Results**

SIMULATED FROG DISSECTING KIT (VT021)

• Price Rs. 4400.00

- Authentically detailed frog Body
- Removable soft texture organs
- Cross sections show muscle structure
- Glow-In-Dark "X-RAY" included
- · Child safe lab tools included

AM001 ATOMIC MODEL SET SUPERIOR

• Price Rs. 6300.00 ENEW

- The set consists of moulded balls and sticks of different colours and size arranged in different size lugs.
- The set is very helpful in modelling different compounds with the help of given keycard.
- Box size : 51 x 39 x 7 cm.

CS015 STUDENT BALANCE KIT

- Price Rs. 950.00
- 4 x Weights
- 4 x Arms

• 2 x Levers

- 2 x Pointers • 2 x Weighing pans
 - 2 x Scales
 - 1x Central Axial

• 2 x Triangle axials

TK4003 VALKE WE TOD Age 8+

> TK4003 Wake Me Robot • Price Rs. 2000.00

- Place it next to your bed at night.
- In the morning when light falls on it, the robot will start to move and buzz.
- Easy to assemble no soldering required.

- 1x Pivoted weight • 2 x Arms side
- holders

6 in 1 Solar Kit (EL315)

• Price Rs. 1700.00

This Solar kit enables children assembling the parts and transforming into six different types of motor driven apparatus actuated by Solar Power.

- Solar Robot
- Solar Wheeler
- Solar Windmill



- Solar Helicopter
- Solar Airboad







TK7072 Go Circuit • Price Rs. 2570.00

- Assemble more than 24 different and fascinating circuits for motor, buzzer, lights and other circuits.
- Make alarm & games, and even invent your own circuits.
- Additional circuits are explained in manual.
- Batteries required.

AM00









SCIENCE KITS



TK7074 Go Weather • Price Rs. 2570.00

- Over 30 fascinating activities all about weather and climate.
- Kit includes a real wind speed indicator.
- Build your own barometer, weather vane, rain gauge and hydrometer.
- Observe the weather traits and see how they'll affect tomorrow's weather!
- Make a rainbow, produce clouds, lightning, rain and even a thunderstorm



TK7086 My Senses

- Price Rs. 3550.00
- This kit is part of our Body Awareness Science Series, exploring the five senses: sight, hearing, smell, taste and touch.
- Perform over 50 fascinating experiments.
- Use a genuine stethoscope, make a telescope with real lenses and create rainbows with a prism.
- Prepare perfume and stink bombs with chemistry lab equipment.
- Learn how to read and send messages in Braille. Also includes many activities suitable for party games.



TK8200 Physics

- Price Rs. 3500.00
- 250 exciting & captivating experiments which will introduce you to the fascinating field of Physics.
- Experiment with Electricity, magnetism, motors, gases, liquids, heat, sound, force, pressures and motion.
- Understand nature's basic laws.



TK7076 Go Electronic

• Price Rs. 2250.00

- Build 6 exciting electronic devices a burglar alarm, a fire alarm, a musical organ, a siren, a sound effects generator and a radio.
- Console and electronic components included.
- Easy to design your own additional circuits.
- Battery required.



TK7094 Vision

• Price Rs. 1920.00

- A simple explanation of how the eye works.
- Activities to demonstrate some of the eye's functions.
- Eye testing equipment to test the eyes for normal sight, short sightedness and long sightedness.
- Eye testing charts included.



TK8360 Super Chem 150

• Price Rs. 3550.00

- 150 exciting science activities using only products found in the kitchen.
- There are over forty pieces of equipment enabling you to carry out all of the 150 activities.
- These activities include the following science phenomena: chemistry, optics, bubbles, magnetism, physics and chromatography.
- The kit includes an attractive four colour book.

N. C. KANSIL & SONS, NEW DELHI



TK8405 Solar Power

• Price Rs. 3650.00

- 150 Challenging Experiments.
- Build a solar electric generator, motor, water heater, furnace, thermometer, crane and solar energy mobiles.
- Unique experiments with colour optics, electroplating, stroboscopes, thermodynamics and Moire patterns.



TK8740 Hydrolab

• Price Rs. 3900.00

- Complete greenhouse system for cultivating plants and vegetables in an "indoor" environment, without soil, using a modern Hydroponics system.
- Kit comes with a base, fertilizer tank, adjustable translucent observation cover, 4 growing trays, safe chemicals & bedding for propagating growth of plants.

SCIENCE KITS



TK8650 Ecology

• Price Rs. 3500.00

- 150 Experiments dealing with ecology.
- Topics include bacteriology, climate, water, air, nature, chemical analysis, water and soil pollution, recycling and acid rain.
- Understand the problems & improve the environment.



TK8950 Energy

• Price Rs. 4050.00

- More than 200 experiments.
- Kit gives an understanding of the various kinds of energy sources, how to transform them and use them.
- Learn about windmills, levers, solar energy, batteries, electricity, electrochemistry and more.
- Make your own simple machines.

HISTOLOGY AND BIOMOLECULES MODELS




DN001 DNA Model Kit

- Price Rs. 1600.00
- Made of Plastic.
- Size: 10×10×45 cm.



ZX-1607 Smooth Muscle Fibre • Price Rs. 2350.00

- Block model is a greatly enlarged smooth muscle fibre.
- The model shows significant structures including sarcoplasm, nucleus, mitochondria, dense body, filaments, autonomic neurons and gap junction.
- Size: 36 x 25.5 x 13 cm
- 18 parts labeled in total



ZX-1608 Cardiac Muscle Fibre • Price Rs. 2350.00

- Block model is greatly enlarged cardiac muscle fibre.
- The model shows significant anatomical structures such as sarcolemma, nucleus, mitochondria, transverse tubules, .cardiomyocytes, sarcoplastric reticulum, intercalated disc, M line, disc and various filaments.
- Mounted on durable wooden base.
- Size: 41 x 20 x 19 cm
- 17 parts labeled in total

The fascinating world of science is introduced.

HISTOLOGY & BIOMOLECULES

N. C. KANSIL & SONS, NEW DELHI



ZX-1609 Skeletal Muscle Fibre • Price Rs. 2250.00

- · Block model is greatly enlarged model of skeletal muscle fibre.
- Model shows various anatomical structures line neuromuscular junction. T tubules, negofibrils, bands, nucleus etc.
- Mounted on wooden base.
- Size: 20 x 20 x 19 cm
- 21 parts labeled in total



ZX-2100 Chloroplast • Price Rs. 5200.00

- · Block model is highly enlarged open section of a typical chloroplast.
- Model shows inner & outer membranes, granum, stroma, DNA, strach granule, Osmiophilic globule and thylakoids.
- Mounted on sturdy wooden base.
- Size: 36 x 25.5 x 19 cm.
- 13 parts labeled in total.

ZX-2102 Bacterium • Price Rs. 5200.00



- Model is greatly enlarged bacterium model depicting anatomical complexity of a general prokargotic cell.
- The model is a set of 4 models including block models of the cell wall of gram positive and gram negative bacteria, opened bacterial spore showing spore coat & internal structures and main bacterium.
- Mounted on sturdy wooden base.
- Size: 55x40x9.5 cm. 34 parts labeled in total.



ZX-3101 Animal Cell Model • Price Rs. 2050.00

- Made of high grade synthetic polymer having long durability.
- Delivered with removable stand.
- Size: 30x40x10 cm.
- Well illustrated & informative.
- 19 parts labeled in total.
- Beautifully painted in bright colors.



ZX-3102E Rabies Virus • Price Rs. 2350.00

- · Model of rabies virus is enlarged millions of times to show viral RNA, lipid envelope, glycoprotein, polymerase etc.
- Mounted on wooden base.
- Size : 35x25x10 cm.
- 6 parts labeled in total.



ZX-2101 Mitochondria


• Price Rs. 1950.00

- Block model is highly enlarged open section of typical mitochondria.
- Model shows outer and inner membranes, cristae, ribosomes, matrix, mitochondrial DNA, etc.
- Mounted on sturdy wooden base.
- Size: 41 x 21 x 13 cm.
- 10 parts labeled in total.

ZX-3100E AIDS VIRUS • Price Rs. 1275.00

- Highly enlarged detailed ZX-3100 model of HIV (Human Immunodeficiency Virus) commonly called AIDS virus.
- Model shows outer lipid membrane with protein structures, internal nucleus with viral RNA.






ZX-3103E Influnza Virus • Price Rs. 2350.00

- This millions of times enlarged model of influenza virus shows lipid envelope, capsid, nucleoprotein, hemagglutinin and neuraminidase.
- Mounted on wooden base.
- Size : 35x35x16 cm.
- 5 parts labeled in total.




WORKING MODELS

SCIENCE WORKING MOD



SWM001 Ray Box • Price Rs. 1200.00 Set

- Standard light source for ray optics experiments.
- Multi-slit comb produces a bright and broad fan of parallel incident ray streaks.
- It is easy to use, extremely durable and the rays produced are bright enough to be seen clearly.
- Different lenses and prisms are included.



SWM002 Mutual Induction


• Price Rs. 700.00 each

- · Model is very effective for understanding the concept of mutual induction, magnetic flux and emf.
- This model shows the phenomenon in which change of current in one coil causes an induced emf in another coil placed near the first coil.
- The coil in which current is changed is called primary coil and the coil in which emf is induced is called secondary coil.



SWM003 Electric Motor

- Price Rs. 400.00 each
- •This model shows a simple way to convert the electric energy into useful work, or mechanical energy, by machines called electric motors.
- With the help of this model student can learn how Electric motors work due to electromagnetic interactions: the interaction of current and a magnetic field.



SWM007 Electric Generator • Price Rs. 1200.00 each

- This electrical generator converts mechanical energy into
- It is based on the principle of production of dynamically induced e.m.f (Electromotive Force).
- Whenever a conductor cuts magnetic flux, dynamically induced e.m.f. is produced in it according to the Faraday's Laws of Electromagnetic Induction. This e.m.f. causes a current to flow in the circuit.

SWM004 Rain Alarm

- Price Rs. 325.00 each
- Rain alarm model is an easy project which will give the alarm when there is rain, so that we can make some actions and save the rain water.
- Student can use this concept in the application of irrigation field, home automation, communication, automobiles etc.



 This modal shows the simple and reliable circuit of rain water alarm which can be constructed at low cost.



SWM005 Laser Security Alarm • Price Rs. 400.00 each

- This laser Security alarm is based on the interruption of Laser beam.
- A low cost Laser pointer is used as the source of light beam.
- When somebody breaks the laser path, the alarm will be generated for few seconds.
- With the help of this modal student can understand the working concept of Diode, Resistance, PCB, LDR, LED & Buzzer.



SWM006 Syringe Generator • Price Rs. 260.00 each

- This generator model is very simple.
- The model consists of an old syringe, two strong neodymium magnets, an insulated copper wire (30gauge) and an LED.
- Magnets are placed inside the barrel of the old syringe. The magnets are loose and move freely inside the barrel.
- When syringe is shaken vigorously, an induced e.m.f. is produced in the coil due to cutting of magnetic flux and the LED glows.

Piston Generator



SWM008 Piston Generator

- Price Rs. 1200.00 each The simplest liner generator contains a coil & a permanent magnet in a piston.
- When piston is moved back and forth the magnet oscillates through the coil and induces current.

A vivid display will go deep down in the memory.

VISUAL TEACHING AIDS

250T

SUAL <u>TEACHING AIDS</u>

OHP 250T KANSIL'S OVERHEAD PROJECTOR : Rs. 7900.00 each

- Low voltage
- Latest Design
- Halogen lamp 24V-250W
- Rack & Pinion Focusing System
- Equipped with dual bulb system

SP150 Slide Projector Manual :

Rs. 4000.00 each

- Versatile design
- Halogen Lamp 24V-150W
- Noiseless cooling system

- · Light weight
- Metal Body
- Motorised cooling System
- Intensity Control

SP150

- Rigid construction
- · Height adjustable

OPTIONAL ACCESSORIES

OA01 Projection Screen 70"×52" (175 × 130 cms) with folding tripod stand	Each Rs. 3250.00
OA02 Projection Screen 60"×60" (150×150 cms) with folding tripod stand.	Each Rs. 3250.00
OA03 Projection Screen 90"×72" (225×180 cms) with folding tripod stand.	Each Rs. 7200.00
OA04 Map Screen made of thick white rexine with roller 175×130 cms.	Each Rs. 1400.00
OA11 Overhead Projector marker set of 7 pens including Eraser Pen	Per set Rs. 400.00
OA12 Blank Overhead Projector Transparencies - 210×297 mm. Packet of 100 sheets	Per Pkt Rs. 450.00
OA21 Bulb for OHP 24v-250W	Each Rs. 220.00
OA22 Bulb for Slide Projector 24V-150W	Each Rs. 220.00
OA31 Laser Pointer Pen Type with AAA size batteries.	Rs. 1050.00
OA32 Laser Pointer Pen type with button cells	Rs. 450.00

OVERHEAD PROJECTOR TRANSPARENCIES

Meiosis set of 12

Physics set of 50

Chemistry set of 40

Human Physiology set of 50

Price per transparencies Rs. 45.00 OT07

80TO

OT09

OT10

- OT01 Botany set of 75
- Zoology set of 75 OT02
- OT03 Animal Cell & Tissues set of 15
- OT04 Chick Embryology set of 20
- Frog Development set of 15 OT05 Mitosis set of 9 OT06
- Sense organs set of 20 OT11 OT13
 - First Aid set of 50



2"×2" COLOURED 35 mm SLIDES HEALTH SECTION

Price per slide Rs. 12.00

SPD01 SPD02 SPD03 SPD04 SPD05 SPD06 SPD07	PREVENT THE DISEASES each set contain 20 slides Cholera Malaria Aids Plague Tuberculosis Leprosy Influenza
SPD07	Influenza
SPD08	Jaundice
SPD09	Cancer
SPD10	Typhoid
SPD11	Viral Diseases
SPD12	Chicken Pox
SPD13	Dysentry

SPD17 Asthma SPD18 Arthritis SPD19 Thyroid	SPD15 H SPD16 E SPD17 A SPD18 A SPD18 T	Arthritis Thyroid
--	---	----------------------

HEALTH CARE

- each set contain 20 slides SHC01 Health Rules SHC02 Causes of Diseases SHC03 Prevention of Diseases SHC04 Effects of Alcohol SHC05 Tobacco & Habit Forming Drugs SH12
- SHC06 Clean Body SHC07 Clean Water SHC08 Constituents of Food SHC09 Malnutrition SHC10 Immunization

OTHERS

Human Physiology set of 50 SH01 SH03 Yogasan set of 20 Vitamin set of 10 SH04 SH06 Human Body set of 10 SH07 First Aid set of 50 SH09 Mothercraft set of 30 SH11 Child Welfare set of 20 Family Planning set of 100

 Slide carrier for 2 slides Manual Focusing SZ01 Anatomy of Frog set of 30

SZ04 Animal Histology set of 30

SZ05 Animal Kingdom set of 30

SZ07 Beaks & Feet of Birds set of 20

SZ06 Animal World set of 40

SZ08 Birds set of 30

SB01

SB09

SZ09 Cockroach set of 20

SZ10 Earthworm set of 20

SB03 Bacteria set of 20

SB07 Fern set of 10

SB08 Fruits set of 20

SB10 Higher Plants set of 20

SZ11 Chick Embroyolgy set of 20

Algae Fungi set of 20

SZ02 Anatomy of Rabbit set of 20

SZ03 Amoeba & Paramecium set of 20

VISUAL TEACHING AIDS

SLIDES

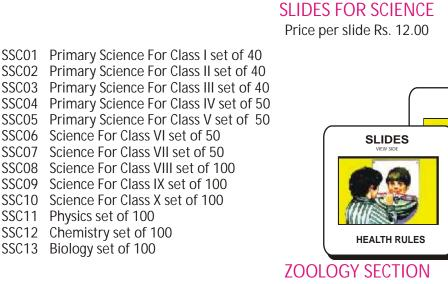
HUMAN

SLIDES

ECT WORLD

SLIDES

HUMAN



Price per slide Rs. 12.00

SZ12 Frog Embroyology set of 15 SZ13 Rabbit Embroyology set of 20 SZ14 Evidence of Evolution set of 20 SZ15 Fishes set of 30 SZ16 Hydra & Obelia set of 20 SZ17 Harmful Insects set of 20 SZ18 Useful Insects set of 20 SZ19 L.H. Butterfly set of 10 SZ20 L.H. Honey Bee set of 10 SZ21 L.H. Housefly set of 10 SZ22 L.H. Mosquito set of 10

BOTANY SECTION

Price per slide Rs. 12.00

- SB11 Inflorescence set of 10 SB02 Angiospermic Families set of 15 SB12 Insectivorous & Parasitic Plants set of 20 SB04 Bryophyta & Pteridophyta set of 20 SB13 L.H. Mucor set of 15 SB05 Cell Structure set of 20 SB14 Leaves set of 20 SB06 Dispersal of Seeds set of 20 SB15 Marchantia set of 15 SB16 Meiosis set of 15 SB17 Mitosis set of 10 Germination of Seeds set of 20 SB18 Plant Anatomy set of 20 SB19 Plant Histology set of 30 SPECIAL SLIDES SSS01 Biology Album for 10+1 set of 100 Rs. 1400.00 SSS05 Pathology set of 100 Rs. 1400.00 SSS06 Chemistry Album for 10+2 set of 100
- SSS02 Biology Album for 10+2 set of 100 Rs. 1900.00 SSS07 Physics Album for 10+2 set of 100
- SSS03 Medicinal Plants set of 100
- SSS04 Histology set of 100

Rs. 1900.00 SSS09 Human Physiology set of 100



Biostrips are available on various subjects. Biostrips can be prepared on any subject (Minimum quantity 50 each title).

SZ23 L.H. Silkworm set of 10 SZ24 Liverfluke & Tapeworm set of 20

- SZ25 Mammals set of 30
- SZ26 Meiosis set of 15
- SZ27 Mendel Heredity set of 20
- SZ28 Mitosis set of 10
- SZ29 Prehistoric Animals set of 20
- SZ30 Protozoa set of 10
- SZ31 Reptiles & Amphibians set of 40
- S732 Snakes set of 20
 - SB20 Plant Kingdom set of 30
 - Plant Physiology set of 30 SB21
 - Pollination set of 10 SB22
 - SB23 Roots set of 20 SB24 Spyrogyra set of 20
 - SB25 Stems set of 20
 - SB26 Vegetative Reproduction
 - set of 20
 - SB27 Water Plants set of 10
 - Rs. 1900.00
 - Rs. 1400.00
 - Rs. 1400.00
 - Rs. 1900.00
 - Rs. 500.00

Better education is a great national gain.

BIO VIEWERS

INDIAN SCHOOL SYLLABUS ON VIDEO From Hazel Dolbrien of the U.K. Any one CD Rs. 300.00

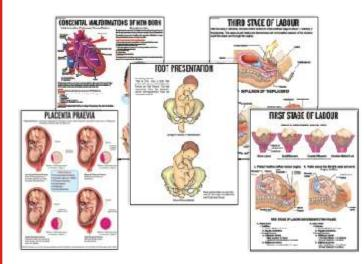
	BIOLOGY			PHYSICS	
		<i>i</i>)	0 1		<i>i</i>)
Code	Title Time (in n	nins.)	Code	Title Time (in r	nins.)
E01	Sleepy Heads, Amoeba, Protista.	41	E22	Light, Measurement of Acceleration of	
E02	How Insects Develop Part - I & II,			Gravity, Very Low Temperature, Reflection,	
	Life of the Forest.	49		Refraction & Polarisation of Light.	53
E03	What are Cells, Role of the Cell Membrane,		E23	Photoelectric Effect, prelude to Power,	
	Peripheral Nervous System.	57	504	Refraction, Reflection & Scattering of Light	51
E04	The Woods, Woodlands: Plant Movements,		E24	Dioxide Characteristics, Power, heat as a	40
	What is Autumn, What is Spring.	52	EDE	Radiant Energy.	42
E05	About Your Body, Tissues of the Human Body,		E25	Buoyancy, Vibrations, learning about Sound.	51 49
	Body Fights Diseases.	43	E26 E27	Magnetism part-I, II & III. Friction, Colour from light, magnetism,	49
E06	How Seeds are Scattered, Dispersal of			Magnets & their uses.	40
	Seeds and Fruits, How Seeds Grow.	52	E28	Conquest of the atom, X-Ray Diffraction,	40
E07	Life Cycle of Insects Part - I & Part - II, life story		220	Principles of Nuclear Fission.	55
	of the Earthworm, food feeding habits.	47	E29	Electricity (Fundamentals), pressure &	00
E08	Process of Pollination, Germination & Growth			Current, Electrical sources.	55
	of plants, Life Cycle of Flowering Plants,		E30	Introducing the Oscilloscope,	
	Animals Breathe in many ways.	54		Electromagnetic Waves, Isotopes.	53
E09	Meiosis, Mitosis, Circulatory System.	51	E31	Electromagnetic Waves Part-I & Part-II.	42
E10	Temperature Regulation, Chemistry of		E32	Waves & Vibrations, Young & the	
	The Cell Part - I & Part II.	52		Theory of Light, Principles of T.V.	54
E11	Effect of Light on Oxygen Production, effect of		E33	Velocity of Gamma Rays, Learning	
	Chlorophyll & Carbon Dioxide on Oxygen		- / /	About Heat, Discovery of Radioactivity.	46
	production & Starch Formation, Plants Make		E61	Steam & Steam Generation	F 1
	Food, Photosynthesis.	56	F()	Time Measurement & Meaning.	51
E12	Circulation of the Heart, Respiratory,		E62 E63	Energy From the Sun, How it works.	41 24
	Reproductive & Nervous System.	50	E03 E64	Actions & reaction, Rotational Dynamics. Fuels for the Future, How Machines help us.	34 47
E13	Liver, Digestive System Part-I & Part -II,		E65	Rockets, Doppler Effect,	47
	Lymphatic System.	54	LUJ	Wave Particle Quality, Newtons II Law.	53
E14	Tissue Respiration, How Plants Move,			- -	55
	Coral Reef Community.	51		CHEMISTRY	
E43	Growing Plants, Fungi & man, Fungi.	47	Code	Title Time (in n	nins.)
E48	Insects, Roots & Plants that help us.	44	<u> </u>	۰ ۰	
E49	Genetic Investigation, Genetics & Plant		E34	Atoms & Molecules (Properties of matter),	. –
	Breeding, Pattern Developments.	43	FOF	Chromatography, Combustion.	47
E50	Autumn Brings Changes, Spring			Acids, Bases & Salts, Physics & Chemistry of Wate	er. 41
	Brings Changes, Flying Birds.	44	E36	What is Soap?, Sodium Family, Nitric Acid Compounds & Nitrogen Cycle.	48
E51	Parasites, Microbiology: Microbes & their		E37	O for Oxygen, Strange case of Liquid Oxygen	40
	Control, Diffusion & Osmosis,		E38	Atomic Model & The Periodic Table.	44
	Structure of Protein.	54	E66	Crystallisation, Distillation.	49
E52	Autonomic Nervous System & Drugs.	35	E67	Properties of Matter I & II.	46
E53	Life Cycle of a Frog, Skeleton, Skin as a		E68	Properties of Matter III, IV & V.	55
	Sense Organ, Egg & Sperm.	50	E69	Basic Laboratory Techniques I.	54
E54	Sense Perception Part-I & Part-II	55	E70	Basic Laboratory Techniques II.	60
E55	Introduction to Dissection, Work of Kidneys	42	E71 E72	Basic Laboratory Techniques III.	45
	Human Brain Part-I: The Self	50	E/Z	Preparation of Öxygen: Demonstration, Development of Electrochemistry,	
	Human Brain Part-II: Language	50		ABC of "NPK, Facts about Fertiliser.	52
	Human Brain Part-III: Fear	50	E73	Vanadium: A Transistor Element, metals &	02
	Human Brain Part-IV: Memory	50		Non-metals, Silicon & its Compounds.	
	Human Brain Part-V: Seeing	50	FA ·	Diamonds a Metal working	57
E108	Human Brain Part-VI: Madness	50	E94	Rutherford Model of An Atom	42

Teaching Learning Material for Medical & Nursing Institutions

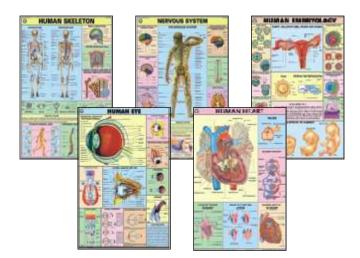
MODELS, MANIKINS & SIMULATORS



IMPORTANT NURSING CHARTS



HUMAN PHYSIOLOGY CHARTS

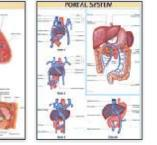


OTHER MEDICAL CHARTS

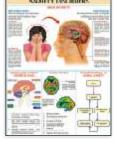












DISEASE & DISORDER CHARTS

For your requirements of items for Medical, please ask for our separate catalogue.

