

VS2 Series Convergent Mode Sensors

Miniature self-contained sensors



VS2 Series Convergent Mode Sensor Features

- · Extremely low profile self-contained miniature sensors
- 10 to 30V dc operation
- · Visible red sensing beam
- Choose models with 15 mm or 30 mm convergent point
- · Choose dark or light operate models
- Choose models with NPN (sinking) or PNP (sourcing) output
- 3-wire hookup; output load capacity to 50 mA
- · Choice of integral cable or quick-disconnect connector

VS2 Series Overview

VS2 Series miniature self-contained sensors are designed for precision sensing in small areas previously accessible only to remote or fiber optic models. Typical applications include mounting inside vibrating feeders and electronic component handling equipment, where larger sensors will not fit.



 $C \in$

Visible red, 660 nm

VS2 Series Convergent-Mode Sensors

Models*	Range	Cable	Supply Voltage	Output Type	Excess Gain	Beam Pattern
VS2AN5CV15 VS2AN5CV15Q	15 mm (0.6") ±5 mm	2 m (6.5') 3-Pin Pico QD	10 to 30V dc	NPN Light Operate	E X VSZCV15 VSZCV15 VSZCV15 VSZCV15 VSZCV15 VSZCV15 VSZCV15 VSZCV16 VS	6 mm 4 mm 2 mm Convergent Mode 0.24 in 0.16 in 0.08 in 0 0 2 mm 4 mm 6 mm 0.24 in 0.24 in 0.24 in 0.08 in 0.24 in 0.24 in 0.25 in 1.6 in 2.4 in 3.2 in 4.0 in DISTANCE
VS2RN5CV15 VS2RN5CV15Q		2 m (6.5') 3-Pin Pico QD		NPN Dark Operate		
VS2AP5CV15 VS2AP5CV15Q		2 m (6.5') 3-Pin Pico QD		PNP Light Operate		
VS2RP5CV15 VS2RP5CV15Q		2 m (6.5') 3-Pin Pico QD		PNP Dark Operate		
VS2AN5CV30 VS2AN5CV30Q	30 mm (1.2") ±10 mm	2 m (6.5') 3-Pin Pico QD		NPN Light Operate	E VS2CV30 X C C C Convergent Mode S S S S G 10 C Convergent Mode N 1 N 1 T T T T T T T T T T T T T T T T	9 mm VS2CV30 0.36 in 6 mm 3 mm 0 0.24 in 3 mm 0 0.12 in 0 0.24 in 9 mm 0.0.24 in 0 0.36 in 0 .40 mm 80 mm 120 mm 160 mm 200 mm 1.6 in 3.2 in 4.8 in 6.4 in 8.0 in DISTANCE
VS2RN5CV30 VS2RN5CV30Q		2 m (6.5') 3-Pin Pico QD		NPN Dark Operate		
VS2AP5CV30 VS2AP5CV30Q		2 m (6.5') 3-Pin Pico QD		PNP Light Operate		
VS2RP5CV30 VS2RP5CV30Q		2 m (6.5') 3-Pin Pico QD		PNP Dark Operate		

See Safety Use Warning on Back Page.

VS2 Series Convergent Mode

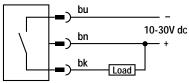
VS2 Series Specifications

Supply Voltage and Current	10 to 30V dc (10% maximum ripple) at less than 25 mA (exclusive of load)					
Supply Protection Circuitry	Protected against reverse polarity and transient voltages					
Output Configuration	SPST solid-state switch Choose NPN (current sinking) or PNP (current sourcing) models Choose light operate (N.O.) or dark operate (N.C.) models					
Output Rating	50 mA maximum Off-state leakage current: < 1 microamp at 24V dc On-state saturation voltage: < 0.25V at 10 mA dc; < 0.5V at 50 mA dc					
Output Protection Circuitry	Protected against false pulse on power-up and continuous overload or short circuit of outputs Overload trip point ≥ 100 mA					
Output Response Time	1 millisecond ON and OFF (NOTE: 150 millisecond delay maximum on power-up: output does not conduct during this time)					
Repeatability	160 microseconds					
Indicators	Two LEDs: Green and Yellow GREEN ON steadily = power to sensor is ON GREEN flashing = output overload YELLOW ON steadily = light is sensed					
Construction	Black ABS housing with acrylic lens					
Environmental Rating	IEC IP67; NEMA 6					
Connections	2 m (6.5') attached cable: three #28 ga stranded conductors with PE insulation; PVC outer cable jacket; or 3-pin Pico-style pigtail quick-disconnect fitting. QD cables are ordered separately.					
Operating Conditions	Temperature: -20° to +55°C (-4° to +131°F) Maximum Relative Humidity: 80% at 50°C (non-condensing)					
Vibration and Mechanical Shock	Vibration: All models meet IEC 60068-2-6, IEC 60947-5-2, UL491 Section 40, MIL-STD-202F Method 201A; 10 to 60 Hz, 0.5 mm peak to peak Shock: All models meet IEC 60068-2-27, IEC 60947-5-2; 30g peak acceleration, 11 millisecond pulse duration, half-sine wave pulse shape					
Application Notes	M2 stainless steel mounting hardware included. Optional mounting brackets are available (page 4).					
Certifications	C€					

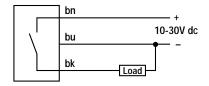
VS2 Series Sensor Hookups

Sensors with NPN Outputs

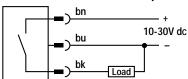
Quick-Disconnect hookup



Sensors with PNP Outputs Cabled hookup

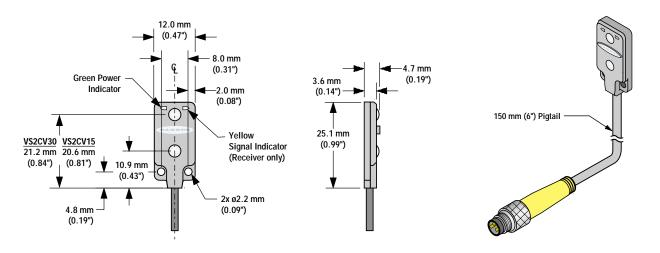


Quick-Disconnect hookup



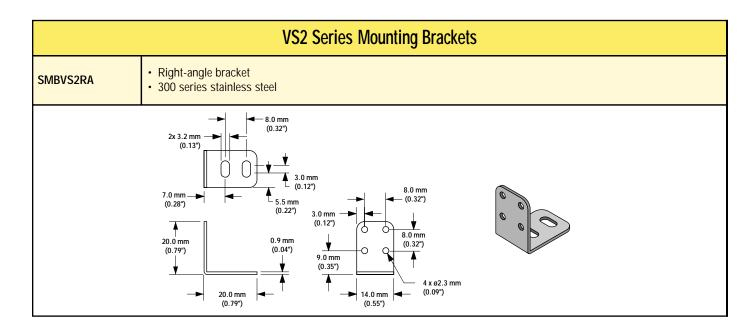
Banner Engineering Corp. • Minneapolis, U.S.A. www.bannerengineering.com • Tel: 763.544.3164

VS2 Series Convergent Mode Sensor Dimensions



Accessories

Quick-Disconnect (QD) Cables									
Style	Models	Length	For Use With	Dimensions	Pinout				
3-pin Pico Style Straight	PKG3M-2 PKG3M-9	2 m (6.5') 9 m (30')	All VS2 Series sensors with model suffix "Q".	34.7 mm (1.37") 9.6 mm (0.38")	Black Wire Blue Wire Brown Wire				





WARNING . . . Not To Be Used for Personnel Protection

Never use these products as sensing devices for personnel protection. Doing so could lead to serious injury or death.

These sensors do NOT include the self-checking redundant circuitry necessary to allow their use in personnel safety applications. A sensor failure or malfunction can cause either an energized or de-energized sensor output condition. Consult your current Banner Safety Products catalog for safety products which meet OSHA, ANSI and IEC standards for personnel protection.

WARRANTY: Banner Engineering Corp. warrants its products to be free from defects for one year. Banner Engineering Corp. will repair or replace, free of charge, any product of its manufacture found to be defective at the time it is returned to the factory during the warranty period. This warranty does not cover damage or liability for the improper application of Banner products. This warranty is in lieu of any other warranty either expressed or implied.