



# APPLICATION

## INTRODUCTION

In automatic factories, there are different piping systems, conveyors, weighing arrangements, life testing equipments, and dust collectors for production process.

Material characteristic(moisture, S.G., size..) and equipment design (shape, layout...) are usually the causes of medium accumulation in the pipes and tanks.

By applying pneumatic vibrators in the problem area, it will provide the best solution. Pneumatic vibrators will shake off the clogged or attached material and eliminate friction during automatic production.

## WORKING PRINCIPLE

Vibration is created by the high centrifugal force of the circulating steel roller, which runs on a steel ring at very high frequency.

## **MERIT OF VIBRATORS**

The body of pneumatic vibrator is made of strengthened aluminum alloy. It is simple structured small size vibrator with strong vibrating force. The vibrator is responsive for sudden activation / deactivation, which eliminates the damage of the equipments to the minimum level.

The vibrator is forced by compressed air. It is easily operated without spark. The working principle does not cause sparks, which can be applied in hazardous, humid or other severe environment. Power force, frequency and amplitude can be adjusted while operating.

Model	Air hammer	Piston	vibrator	Pneumatic vibrator				
Application	BAH	BVP10000-01 Strike	BVP10000-00 Cushion	BVK BALL	BVR ROLLER	BVT TURBINE		
Get rid of blockage								
Pipe accumulation								
Derust piping								
Vibrating delivery sieving								
Arrangement & Conveyance								
Filling & Packing								
Defoaming while filling						6		
Concrete injection								
Sand compacted while molding								
Static electricity coating								
Life testing								

## MODERATE TYPE

Excellent

Fair



ELTEC CABLES & INSTRUMENTS 16, Bhaktinagar Station Plot, Rajkot-360 002. INDIA.

Tel. : +91 281 2480400 URL : www.thermocouplewire.co.in E-mail : eltecin@gmail.com I sales@thermocouplewire.co.in





## **BVP SERIES PISTON VIBRATOR (AIR CUSHIONED MODEL)**

### **FEATURES**

Piston

- 1. Highly strengthened aluminum body.
- 2. Low frequency vibration is the best solution to Bridge-break.
- 3. Frequency and amplitude of vibration can be adjusted as required.
- 4. Sudden activation and deactivation.

Air cushioned type, low noise character. It is a good solution to shake off attachment on the tank wall and for application that requires quietness. Also, it can be designed to apply on vibrating separator, and conveyer.

## WORKING PRINCIPLE

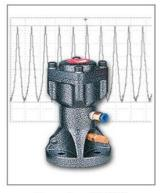
(1) Air is compressed into the body

Air in the bottom side will be exhausted by the outlet hole.

to push piston move downward.

There are tubes located in both end of cylinder. Air is compressed into the tube to push piston from one side to the other side. Vibration power is arose by the back and forth movement of piston in the body. Air cushion at both ends will keep piston away from striking onto the body. Hence, the piston will not produce noise.

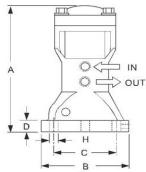
Solenoid valve



Temperature: -40~100°C Noise level range: 80-115 dBA

#### NEW/OLD MODEL NO. COMPARISON TABLE

Old Model No.	New Model No.
BVP-30C	BVP10000-0030
BVP-40C	BVP10000-0040
BVP-60C	BVP10000-0060



Model No.	A	φB	φC	D	φH	IN	OUT
BVP10000-0030	138	80	60	12	9	1/8" PF	1/8" PF
BVP10000-0040	166	100	75	16	11	1/4" PF	1/4" PF
BVP10000-0060	208	140	105	16	15	1/4" PF	1/4" PF

Madal NI-	FREQUENCY ( V.P.M. )			FORCE (N)	E.		WEIGHT	
Model No.	2kg/cm <sup>2</sup>	4kg/cm <sup>2</sup>	6kg/cm <sup>2</sup>	2kg/cm²	4kg/cm <sup>2</sup>	6kg/cm <sup>2</sup>	(ℓ/min)	(g)
BVP10000-0030	1765	2308	2857	195	380	560	230	0.9 kg
BVP10000-0040	1333	1677	1875	275	531	715	249	1.9 kg
BVP10000-0060	1000	1200	1340	404	780	1030	269	4.5 kg

(2) Compressed air will push the

The movement repeats.

piston back from the bottom.

Solenoid valve

Unit= mm



# **ELTEC CABLES & INSTRUMENTS**





# **BVP SERIES PISTON VIBRATOR (IMPACT MODEL)**

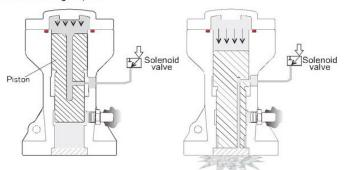
## FEATURES

- 1. Highly strengthened aluminum body.
- 2. Low frequency/ continuous impact model, sudden activation/ deactivation.
- 3. Frequency and amplitude of impact can be adjusted as required.
- 4. Direct impact onto target object to produce the optimum vibration feedback.

Direct impact of piston impact type can get rid of rust and material attachment inside the pipes, and low S.G, high moisture material, and material built-up in the tank.

## WORKING PRINCIPLE


There are air- breathing tubes located in both end side of cylinder. Air will be compressed in to push piston from one side to the other side. Vibration is arose by the back and forth movement of the piston in the body. Air cushion at top end will keep piston away from striking onto the body. On the other hand, piston will strike directly on the bottom of the body to produce strong impact.



(1) Compressed air via top airbreathing tube pushes piston moving downward. Air in the bottom will be exhausted via outlet hole.

(2) Compressed air via down air-breathing tube pushes piston moving upward. The movement repeats from step (1)

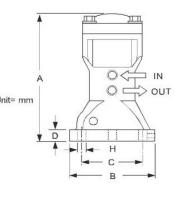
Model No.	A	φB	φC	D	φH	IN	OUT
BVP10000-0130	138	80	60	12	9	1/8" PF	1/8" PF
BVP10000-0140	166	100	75	16	11	1/4" PF	1/4" PF
BVP10000-0160	208	140	105	16	15	1/4" PF	1/4" PF



Temperature: -40~100°C Noise level range: 80-115 dBA

#### NEW/OLD MODEL NO. COMPARISON TABLE

Old Model No.	New Model No.
BVP-30S	BVP10000-0130
BVP-40S	BVP10000-0140
BVP-60S	BVP10000-0160



FREQUENCY (V.P.M.) FORCE (N) AIR WEIGHT Model No. CONSUMPTION (g) 2kg/cm 6kg/cm<sup>2</sup> 2kg/cm<sup>2</sup> 4kg/cm<sup>2</sup> 6kg/cm  $(\ell / \min)$ 4kg/cm BVP10000-0130 1900 2800 3500 3600 5400 6200 250 1.0 kg BVP10000-0140 2.1 kg 1700 2400 3000 6450 8750 9400 270 BVP10000-0160 1200 1800 1900 6900 12850 13850 300 4.8 kg



## **ELTEC CABLES & INSTRUMENTS**





# **BAH SERIES SINGLE IMPACTING TYPE**

## **FEATURES**

- 1. One impact wave per one shot.
- 2. Highly strengthened aluminum structure.
- 3. Impact force and interval timing can be set by request.
- 4. Extended magnetic strength to increase piston impact power.

The single impact model of Air Hammer imparts on one specific target sport on limited target.

Air Hammer impact will not separate water out of humid mixtures. It is often applied onto pipe or elbow clean and tank filled with humidity or small S.G. Material.



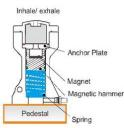
WORKING PRINCIPLE

There is a powerful magnet inside the air hammer. As the inlet air pressure is higher than magnetic force, the hammer and magnet will separate and cause strong impact power. Spring will bring hammer back to the initial position

Temperature: -40~100°C Noise level range: 80-115 dBA

automatically after the impact. By doing so, the air pressure will be released and the strength of air pressure will be delivered to target impact container. It will help to smooth the flow and prevent accumulation inside the container.

- (1) The hammer is tightly attached to magnetic anchor plate when air pressure is smaller than magnetic nower
- (2) The hammer instantly drops down when air pressure overcomes the strength of Magnet to cause a downward impact.



Model No.

BAH10000-30A

BAH10000-40A

BAH10000-60A

BAH10000-80A

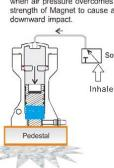
Model No.

BAH10000-30A

BAH10000-40A

BAH10000-60A

BAH10000-80A



IN

1/4" PT

1/4" PT

1/4" PT

3/8" PT

AIR

CONSUMPTION

0.028 l/e.t.

0.082 l/e.t.

0.228 l/e.t.

0.455 l/e.t.

12

9

11

Unit= mm

OUT

1/8" PT

1/8" PT

1/8" PT

1/4" PT

WEIGHT

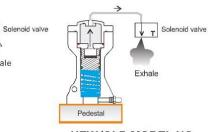
(g)

1.1kg

1.8kg

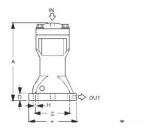
4.0kg

8.4kg



#### NEW/OLD MODEL NO. COMPARISON TABLE

Old Model No.	New Model No.
BAH-30	BAH10000-30A
BAH-40	BAH10000-40A
BAH-60	BAH10000-60A
BAH-80	BAH10000-80A



4~7 kg/cm2  $\ll \ell$  /e.t. means the air consumption ( $\ell$ ) per one shot.

А

138

166

208

269

USEEUI

PRESSURE

3~6 kg/cm2

3~6 kg/cm2

4~7 kg/cm2

 $\phi B$ φC D  $\phi H$ 

80 60

100 75 16

140

172

105 16 15

140 24 19

FORCE

1.0 kg.m/s

2.8 kg.m/s

7.4 kg.m/s

12.5 kg.m/s



# **ELTEC CABLES & INSTRUMENTS**





## **BVK SERIES PNEUMATIC BALL VIBRATOR**

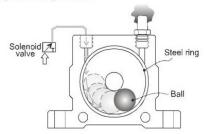
## **FEATURES**

- 1. Special aluminum alloy, small size, light weight.
- 2. Fine enclosure protection can be applied in high humidity or dusty working area.
- 3. Frequency and amplitude of vibration can be adjusted as required.
- 4. Low price and durable.

The best choice for bridge-break in thin wall, small tank. This model can be used in vibrating separater, vibrating conveyor, automatic component arrangement, electroplating built-up, protection material packing process, process molding.

### WORKING PRINCIPLE

Pneumatic Ball vibrator is equiped with steel ring and ball inside. It is tightly sealed by plastic side covers. Vibration takes place when internal ball is pushed by compressed air and centrifugal force is produced by ball rotary motion.



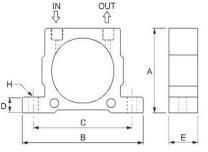
							U	nit= mm
Model No.	A	в	С	D	E	н	IN	OUT
BVK10000-10	51	86	68	12	20	φ7	1/4"PF	1/4"PF
BVK10000-13	- 67	113	90	16	24	- φ9	1/4"PF	1/4"PF
BVK10000-16	- 0/	113	90	10	27	- φ9	1/4 PF	1/4 PF
BVK10000-20		400	101	40	33	10		
BVK10000-25	- 83	128	104	16	38	φ9	1/4"PF	1/4"PF
BVK10000-32	103	160	130	20	44	<i>φ</i> 11	3/8"PF	3/8"PF



Temperature: -40~100°C Noise level range: 75-95 dBA

#### NEW/OLD MODEL NO. COMPARISON TABLE

Old Model No.	New Model No.
BVK-10	BVK10000-10
BVK-13	BVK10000-13
BVK-16	BVK10000-16
BVK-20	BVK10000-20
BVK-25	BVK10000-25
BVK-32	BVK10000-32



	FREQU	ENCY (	V.P.M. )	F	ORCE (I	N )	AIR	IMPTIO	v(()/min)	WEIGHT
Model No.	2Bar 29PSI	4Bar 58PSI	6Bar 87PSI	2Bar 29PSI	4Bar 58PSI	6Bar 87PSI	2Bar 29PSI	4Bar 58PSI	6Bar 87PSI	(g)
BVK10000-10	22,500	28,000	34,000	250	470	710	92	150	200	140
BVK10000-13	15,000	18,500	22,500	320	550	870	94	158	225	260
BVK10000-16	13,000	17,000	19,500	450	800	1,100	122	200	280	300
BVK10000-20	10,500	14,500	16,500	720	1,220	1,720	130	230	340	530
BVK10000-25	9,200	12,200	14,000	930	1,570	2,050	160	290	425	630
BVK10000-32	7,800	9,700	12,500	1,510	2,470	3,210	215	375	570	1150



# **ELTEC CABLES & INSTRUMENTS**





# **BVR SERIES PNEUMATIC ROLLER VIBRATOR**

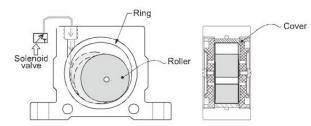
## FEATURES

- 1. Special aluminum body, small size, light weight
- 2. Frequency and amplitude of vibration can be adjusted as required
- 3. The strongest vibration force drove by roller among other same size products


Its high vibration frequency can prevent material jam in pipe delivery, it can also be applied in bridge-break, concrete injection operation process.

## WORKING PRINCIPLE

Pneumatic roller vibrator is structured with roller and ring with multi nozzles. It is tightly sealed by plastic side covers. Vibration takes place when roller is pushed by compressed air and centrifugal force is produced by ball rotary motion.



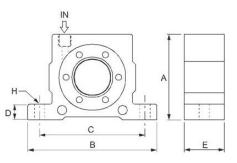
IN	н	Е	D	С	В	A	Model No.
IIN	11	-	U	C	Б	~	WOULD NO.
1/8"PF	φ7	29	12	68	86	51	BVR10000-050
1/4"PF	φ9	37	16	90	113	67	BVR10000-065
1/4"PF	φ9	42.5	16	104	128	83	BVR10000-080
3/8"PF	φ11	52	20	130	160	103	BVR10000-100



Temperature: -40~100°C Noise level range: 75-100 dBA

#### NEW/OLD MODEL NO. COMPARISON TABLE

Old Model No.	New Model No.
BVR-50	BVR10000-050
BVR-65	BVR10000-060
BVR-80	BVR10000-080
BVR-100	BVR10000-100



	FREQU	JENCY (	V.P.M. )	F	ORCE ( N	1)	CONS	AIR	N(ℓ/min)	
Model No.	2Bar 29PSI	4Bar 58PSI	6Bar 87PSI	2Bar 29PSI	4Bar 58PSI	6Bar 87PSI	2Bar 29PSI	4Bar 58PSI	6Bar 87PSI	WEIGHT (g)
BVR10000-050	25,000	35,000	36,000	1,070	2,920	4,220	100	145	195	240
BVR10000-065	19,000	21,000	26,000	2,730	4,830	6,120	200	300	400	540
BVR10000-080	15,500	18,500	19,000	3,000	6,090	7,450	290	430	570	950
BVR10000-100	11,000	14,000	16,000	3,750	6,750	8,900	370	550	730	1800



## **ELTEC CABLES & INSTRUMENTS**





## **BVT SERIES PNEUMATIC TURBINE VIBRATOR**

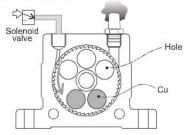
## **FEATURES**

- 1. Special Aluminum body, low noise, high vibration frequency, small size and light weight.
- 2. Sudden activation/ deactivation
- 3. Frequency and amplitude of vibration can be adjusted as required

Best choice in low noise environment. It is usually installed on vibrating separator, conveyer, automatic arrangement machine, packing machine, filling machine etc.

## WORKING PRINCIPLE

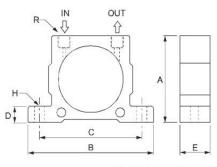
The vibration is produced by centrifugal force of the unbalance weights from turbine movement. The operation noise is low because the ball bearing supports turbine running.





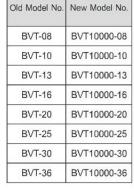
Temperature: -40~100°C Noise level range: 60-75 dBA

						Unit	t= inch(mi
Model No.	A	В	С	D	Е	Н	R
BVT10000-08	51	86	68	12	33	φ7	1/8"PF
BVT10000-10	51	00	00	12	33	φι	1/0 PF
BVT10000-13	67	113	90	16	42	φ9	1/4"PF
BVT10000-16	6/	113	90	10	42	φσ	1/4 PF
BVT10000-20	00	128	104	16	56	φ9	1/4"PF
BVT10000-25	- 83	128	104	10	36	φ9	1/4 PF
BVT10000-30	100	100	120	20	70	φ11	3/8"PF
BVT10000-36	100	160	130	20	73	φΠ	3/8 PF



### NEW/OLD MODEL NO. **COMPARISON TABLE**

Ī	FREQU	ENCY (	v.p.m.)	F	ORCE (I	N )	AIR		N(ℓ/min)	WEIGHT	
	2Bar 29PSI	4Bar 58PSI	6Bar 87PSI	2Bar 29PSI	4Bar 58PSI	6Bar 87PSI	2Bar 29PSI	4Bar 58PSI	6Bar 87PSI	(g)	Old Model N
	36,000	42,000	46,000	990	2,060	2,910	46	80	112	250	BVT-08
	27,500	35,000	37,500	840	1,390	2,400	46	80	112	255	BVT-10
I	26,000	30,000	33,000	1,400	2,440	3,730	120	200	290	565	BVT-13
	17,000	21,500	24,000	1,220	2,090	3,160	120	200	290	580	BVT-16
	17,000	20,000	23,000	2,170	4,040	5,520	185	325	455	1090	BVT-20
	12,000	15,500	17,000	2,120	3,510	5,070	185	325	455	1120	BVT-25
	13,000	14,000	16,000	3,380	5,430	7,540	330	530	745	2200	BVT-30
Ī	8,000	10,000	13,000	3,290	5,360	7,190	330	530	745	2300	BVT-36





Model No.

BVT10000-08

BVT10000-10

BVT10000-13

BVT10000-16

BVT10000-20

BVT10000-25

BVT10000-30

BVT10000-36

# **ELTEC CABLES & INSTRUMENTS**





## ACCUMULATED MATERIAL SOLUTION

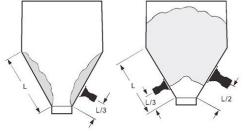
Different applications require various tanks. Customers choose appropriate vibrators to meet application demand (tank shape/ material, applied material humidity/ S.G./ granule size...). Suitable vibrator will not only prevent obstruction problem but also avoid the damage of tank wall.

#### Accumulation condition and vibrator installation

According to various clogging situations, the recommended vibratiors and suitable installation positions (usually 1/2L or 1/3L) are shown by below.

Big amplitude, low frequency piston types are suitable in granule with small S.G. . AB1/AB2/AB3 types are better choices for high S.G. or material accumulation in filtration environment.

It is recommended to use multiple vibrators in serious clogging situation or big tank surrounding.



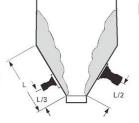
Vibration force calculation

Taking accumulation situation into consideration, appropriate vibrator will give 0.2~0.4 G accelerated vibration force onto target object.

F=0.2~0.4GW.

F: Vibration force (N) G: 9.8m/s<sup>2</sup> W: Material weight (KG)

Material weight calculation



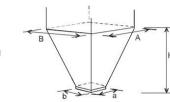
- EX: Cone tank, R=3.5m, r=2.5m, Tank height H=2m, material S.G=0.8, please calculate the vibration needed for this tank.
- Sol: Get volume of material first (please refer to fig. on the right for formula).
  - Material Weight (W)=volume(V)\*specific gravity(S.G) Vibration F=0.2 GW (G=9.8m/s<sup>2</sup>, W=material weight)

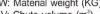
Cone volume V= 3.14\*2/3(3.5\*3.5+3.5\*0.5+025\*0.5)=29.83(m<sup>3</sup>) Material Weight W= 29.83\*0.8=23.86=23680(kg) Vibration F= 0.2\*23860\*9.8=46765 Newton Force(N)

- W: Material weight (KG)
- V: Chute volume (m<sup>3</sup>)
- γ: Specific gravity



 $V = 3 (R^2 + Rr + r^2)$ 





W=1000V Y





# **ELTEC CABLES & INSTRUMENTS**





## INSTALLATION

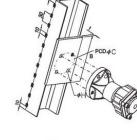
Vibration force transmits more efficiently in conical hopper tank than in rectangular hopper. It is recommended to install two vibrators for rectangular hopper application.

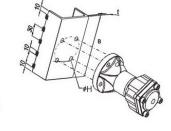
- Vibration force can be transmitted more efficiently by using U shape steel supporter. It can help material fall smoothly in the tank or pipe. It also reduces tank damage.
- 2. U shape steel or fixer can prevent irregular movement of vibrators. To avoid possible damage on the tank wall caused by vibration force, stitch weld method is suggested. (10mm space will be required on two ends of U shape steel)
- 3. Reinforced board is required between U shape steel and thin tank wall.
- 4. Cross installed of U shape steel can increase vibration field in big hopper tank.

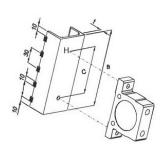
## ATTENTION

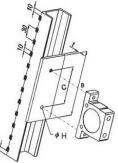
Vibrator has to be fixed by high tension bolt, washer, and spring washer. It is suggested to use security cable if vibrator is installed onto hopper.

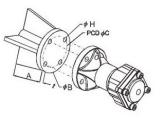






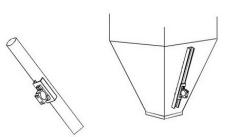


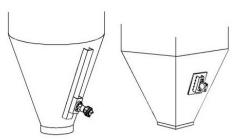






# ELTEC CABLES & INSTRUMENTS









# AIR SUPPLY AND LUBRICATION

## **AIR SUPPLY**

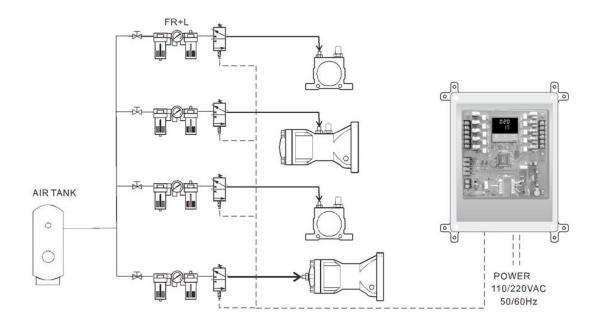
The moisture in the compressed air will erode pipes and accessories, then weaken the vibrator's performance. Make sure necessary steps are followed before applying. To fully utilize vibrator performance, choose appropriate product for different application.

## LUBRICATION

All vibrators require lubricating oil to smooth the operation. Low viscosity oil will be injected into cup of F.R.L. combination unit to adjust required spread oil amount. To aim at specific application requirement, muffler can be applied onto exhaust tube in outside area to prevent food from pollution. Or to inject 2~3 drops of edible oil via air inlet sometimes is an alternative choice. BAH series don't need lubrication unless they are running frequently.

## TUBING ARRANGEMENT

Muffler can reduce noise and prevent dust enter the vibrator. The size of tubing should meet with that of vibration air inlet/ exhaust. In the meantime, as two vibrators work simultaneously, length of tubing should be equal after separation. In the meantime, the cross section of tubing should be twice of the vibrator.





# **ELTEC CABLES & INSTRUMENTS**





# **VIBRATOR ACCESSORIES**

## MUFFLER



Туре	Model	HP411-AIR006A102	HP411-AIR006A202	HP411-AIR006A402		
Range of service pre	ssure	0-	-9(900) kgf/cm² (k	ba)		
Range of a temperature	ervice		5~60°C			
	Body		BRASS			
Material	Filter Element		BRASS (60mm)		- E	
Orifice	mm <sup>2</sup>	17	42	50	1/8": HP411-AIR006A10	
Noise elimi effect	nation dB	1	6	13	1/4": HP411-AIR006A20	
Connection	port (PT)	1/8"	1/4"	3/8"	3/8": HP411-AIR006A40	

## F.R.L COMBINATION (OPTION PART)



Model	Port	Lubricator	Regulator	Bracket		Suita	ible Typ	e	
woder	Size	Lubricator	Regulator	bracket	BVK	BVR	BVT	BVP	BAH
HP411-AIR008A202	1/4"	$\checkmark$	$\checkmark$	$\checkmark$	10	50	10		30
HP411-AIR008A201	1/4"	$\checkmark$	$\checkmark$	$\checkmark$	13 16 20 25	65 80	13 16 20 25	30 40 60	40 60 80
HP411-AIR008A401	3/8"	$\checkmark$	$\checkmark$	$\checkmark$	32	100	32		

## QUICK JOINT (OPTION PART)



Model	Pu Tube Size	Thread Size
HP411-AIR001A202	OD6xID4	PT 1/4"
HP411-AIR001A201	OD8xID5	PT 1/4"
HP411-AIR001A402	OD12xID8	PT 3/8"

## SOLENOID VALVE (OPTION PART)



MP509-1EA1300001

MP509-1EA2300002

HZD

HZ

Item	MP509-1EA1300001	MP509-1EA2300002		
Fluid	Α	dr		
Pressure Range	1~7Kgf/cm(	100~700Kpa)		
Range Of Service Temperature	0~	60°C		
Operating Method	Pilot Operate			
Number Of Positions / Ports	2/3	2/5		
Valve Functions	Norma	al Closed		
Orifice	14(0.78) mm <sup>2</sup> (CV)	18(1.0) mm <sup>2</sup> (CV)		
Manual Button	Push /	And Lock		
Connections Port	RT1/4	PT3/8		
Lubrication	Lubrication Free Type			

### NEW/OLD MODEL NO. COMPARISON TABLE

Old Model No.	New Model No.
26-4000	HP411-AIR006A102
26-4001	HP411-AIR006A202
26-4002	HP411-AIR006A402
AFC-200	HP411-AIR008A202
BFC-200	HP411-AIR008A201
BFC-300	HP411-AIR008A401
SQC 6-02	HP411-AIR001A202
SQC 8-02	HP411-AIR001A201
SQC12-03	HP411-AIR001A402
SV-6102TB	MP509-1EA1300001
SV-8103	MP509-1EA2300002



## **ELTEC CABLES & INSTRUMENTS**





# **TROUBLE SHOOTING**

Air vibrators are simply structured, which seldom breaks down. Break-down usually arose because of careless installation methods. Pay attention to F.R.L. combination unit after long time operation.

Trouble shooting	Possible factor	Solution				
Vibrator cannot run when switch on	No air supply, or low air supply pressure	To check pressure gauge in F.R.L. Unit and air compressor, the air pressure should be adjusted to exceed 5 kg/cm <sup>2</sup> value. Make Sure to turn on the air supply valve and compressor				
	Solenoid valve not activated.	To strip air plug of vibrator away, make sure whether air exhaust after solenoid valve is activated				
	Exhaust plug of vibrator not being removed	To remove plastic plug of vibrator				
	Installation mistake in AC1 series air inlet hole	To make sure air in/outlet installation position is correct.				
	HAH can't be operated well due to inapproprate soleuoid valve.	Soleuoid valve has to be 3/2 ways type, otherwise BAH will not be able to exhaust after operating.				
Too small vibration force	Install manifold or too many branches on main tube with same cross section size	To enlarge cross section of main tube equal or bigger than sum of manifold or branches tubes. or to install tubings individually				
	Insufficient air supply, Inappropriate tube, solenoid valve, F.R.L unit , or tubing is too long	To make sure applied accessories match to required ones, the length of tubing should not go beyond 5M.				
	Wrong VT exhaust and inlet installation	To check pressure of F.R.L. unit and adjust its value higher				
	Articles are absorbed by the vibrator	To dismantle the vibrator for checking				
	Objects jam in muffler	To check pressure of air supply and adjust it stronger				
Vibration noise	Screw loosen	To tight the screws				
	U shape steel is not welded well	To weld again				
	Vibrators problem	To remove vibrator, then activate it individually. It has to be repaired, if abnormal condition happened while running.				
Solenoid valve noise	Articles are in solenoid valve	To replace solenoid valve				



# **ELTEC CABLES & INSTRUMENTS**